# Panasonic CONNECT







# Professional DISPLAYS Line-up Catalog January 2023




Worldwide Olympic and Paralympic Partner





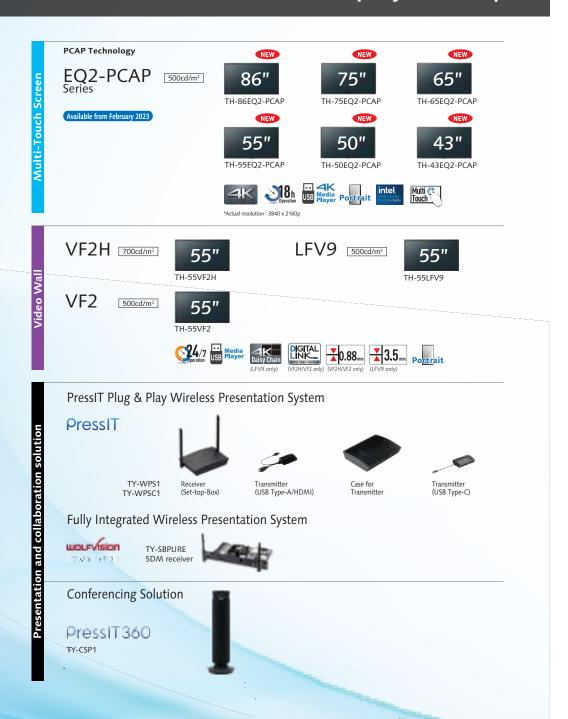
### Panasonic Professional Displays Lineup

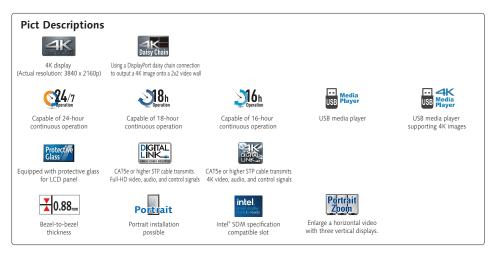


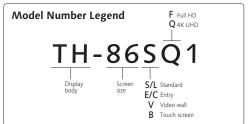


<sup>\*</sup> The availability varies depending on model.

## Panasonic Professional Displays Lineup







# SQ1H Series





	Model no.	TH-86SQ1H	TH-75SQ1H			
	Screen Size (Diagonal)/Aspect Ratio	86-inch (2174.2mm) /16:9	75-inch (1892.7mm) /16:9			
	Backlight	Direct LED	Direct LED			
9	Effective Display Area (W x H)	1895.0 x 1065.9 mm (74.60" x 41.96")	1649.6 x 927.9 mm (64.94" x 36.53")			
PANEL	Resolution (H x V)	3840 x 2160	3840 x 2160			
	Brightness (Typ)	1200 cd/m <sup>2</sup>	1500 cd/m <sup>2</sup>			
DISPLAY	Contrast Ratio	1200:1	1200:1			
7	Dynamic Contrast Ratio	50000:1	50000:1			
2	Response Time	8.0 ms (G to G)	10.0 ms (G to G)			
	Viewing Angle (Horizontal/Vertical)	178°/ 178° (CR>10)	178°/ 178° (CR>10)			
	Panel Surface Treatment	Anti-glare low reflection type (Haze 3 %)	Anti-Glare type (Haze 1%)			
	HDMI In	HDMI TYPE-A connector x 2	, 4K Compatible (HDCP2.2)			
	DisplayPort In	DisplayPort x	1 (HDCP2.2)			
	DisplayPort Out	DisplayPort x	1 (HDCP1.4)			
	DVI-D In	DVI-D 2	4-pin x 1			
7	Audio In (L/R)	Stereo Mini Jack (Φ 3.5	5 mm) × 1 0.5 V [rms]			
ERMINAL	Audio Out	Stereo Mini Jack ( $\Phi$ 3.5 mm) × 1 0.5 V [rms], Vai	riable (- ∞ - 0 dB) (1 kHz 0 dB Input,10 k Ω Load)			
₹	Serial In	D-sub 9-pin x 1, RS	S-232C Compatible			
~	LAN	RJ45 x 1 Compatible with PJL	.ink™,10BASE-T/100BASE-TX			
F	DIGITAL LINK/LAN	RJ45 x 1 Compatible with Long reach mode and PJLink™, 100BASE-TX (HDCP2.2)				
	IR In/Out	Stereo Mini Jack (Φ 3.5 mm) x 1/ x 1				
	USB	USB connector (TYPE A) x 2, DC 5 V/2 A, DC 5 V/1 A (USB3.0 is supported)				
	Sensor	4-pole sub-mini jack (Φ 2.5 mm) x 1				
	Function Slot	x1 (Intel® SDM Specification Capability)				
	Power Requirements		, 50 Hz/60 Hz			
	Power Consumption	730 W	720 W			
	Power Off Condition	Approx. 0.3 W	Approx. 0.3 W			
	Stand-by Condition	Approx. 0.5 W	Approx. 0.5 W			
	Dimensions (W x H x D)*Including handles.	1929 x 1100 x 96 mm (75.95" x 43.31" x 3.75")	1684 x 962 x 96 mm (66.28" x 37.9" x 3.75")			
	Carton Size (W x H x D)	2145 x 1290 x 280 mm (84.5" x 50.8" x 11.1")	1870 x 1143 x 280 mm (73.7" x 45.0" x 11.1")			
_	Bezel Width	15.5 mm (0.61") (T/B/L/R)	14.9 mm (0.59") (T/B/L/R)			
₹	Weight	Approx. 57.8 kg (127.4 lbs)	Approx. 42.2 kg (93.0 lbs.)			
ENERAL	Gross Weight	Approx. 73 kg (160.9 lbs.)	Approx. 56 kg (123.4 lbs.)			
量	Pitch for Wall-Hanging Built-in Speaker	VESA Compliant 600 x 400 mm (23.6" x 15.8") M8	VESA Compliant 600 x 400 mm (23.6" x 15.8") M8			
3	Orientation	20 W [10 W + 10 W]	20 W [10 W + 10 W]			
	Tilting Angle	Landscape/Portrait*1  Landscape: 0-20 degrees forward	Landscape/Portrait*1 Landscape: 0-20 degrees forward/backward			
	Tilting Angle	Portrait: 0-20 degrees forward	Portrait: 0-20 degrees forward/backward			
	Operating Environment	Temperature: 0 °C to 40 °C (32 °F to 104				
		Humidity: 20% to 80				
	Storage Environment	Temperature: -20 °C to 60 °C (-4 °F to 140 °F), Humidity: 20 % to 80 % (No condensation				
	Operating Time*4	24 h	/day			
	3G-SDI Terminal Board	TY-SB01SS	TY-SB01SS			
SN	Wall-hanging Bracket	_	_			
OPTIONS	Early Warning Software*5	ET-SWA100/105 Series	ET-SWA100/105 Series			
F	Digital Interface Box	-	-			
_		ET 1/50000	ET MEDODO C			
0	DIGITAL LINK Switcher Auto Display Adjustment Upgrade Kit	ET-YFB200G	ET-YFB200G			

- \*1: When installing the display vertically, be sure that the power indicator comes to the right side. \*2: For up to 1400 m (4593 ft) altitude.
- \*3: For between 1400 m to 2800 m (4593 ft to 9186 ft) altitude.
- \*4: In case of long time, the moving image is recommended to be displayed. If you display a still picture for an extended period, the image retention might remain on the screen. However, image retention can gradually disappear by displaying a moving images.

- \*5: Part number suffix may differ depending on the license type.

  The handle part excluded, the thickness is 82 mm (3.22\*: TH-98SQ1)/ 82 mm (3.22\*: TH-86SQ1).

## Panasonic display ideas for a wide range of applications

### Meeting room



From standard to interactive screens in different sizes - no matter if the meeting room is big or a huddle space - there are no limits to collaborative work.

models

- **SQ1** Series >> 8p
- SQE2 Series >> 12p
- EQ2 Series >> 16p
- Interactive Series >> 32p

#### Control room



Use a 24/7 operation display where interrupted images are simply not permitted. When problems do occur, the fail-over and fail-back functions minimize shutdown.

- SQ1/SQE2 Series >> 8p~
- VF/LFV Series >> 46p~

#### Retail shop



For attractive product displays, the 4K model is also recommended for in-store signage. The narrow bezel provides effective space utilization. An easy-to-see angle can also be adjusted. And Content Management Software makes it easy to control signage for individual shops.

Recommended models

- SQ1H Series >> 6p
- EQ2 Series >> 16p
- CQE2 Series >> 20p~

#### Classrooms



Our range of displays from 43" to 98" are suitable for bigger lecture halls or smaller huddle spaces. Choose from Entry level, Standard or Interactive displays to enhance collaboration and student engagement.

• **SQ1** Series >> 8p

models

• SQE2 Series >> 12p

- Recommended • EQ2 Series >> 16p
  - CQE2 Series >> 20p

  - Interactive Series >> 32p





		TII 0000 /	TII 0400 4			
	Model no.	TH-98SQ1	TH-86SQ1			
	Screen Size (Diagonal)/Aspect Ratio	98-inch (2476.9 mm)/16:9	86-inch (2174.2 mm)/16:9			
-	Panel Type	IPS / Direct LED	IPS / Edge LED			
z	Effective Display Area (W x H)	2158.8 x 1214.3 mm (84.99" x 47.80")	1895.0 x 1065.9 mm (74.60" x 41.96")			
₹	Resolution (H x V)	3840 x 2160	3840 x 2160			
- L	Brightness (Typ)	500 cd/m <sup>2</sup>	500 cd/m <sup>2</sup>			
Á	Contrast Ratio	1300:1	1200:1			
DISPLAY PANEL	Dynamic Contrast Ratio	50000:1	50000:1			
<u>s</u>	Response Time	8 ms (G to G)	8 ms (G to G)			
	Viewing Angle (Horizontal/Vertical)	178°/178° (CR≥10)	178°/178° (CR≥10)			
	Panel Surface Treatment	Anti-Glare (Haze 28 %)	Anti-Glare (Haze 28 %)			
	HDMI In	HDMI TYPE-A	Connector x 2*1			
	DisplayPort In	DisplayPort x 1				
	DisplayPort Out	Display	Port x 1			
	USB	USB Connector (TYPE-A) x 2, DC 5 V	/2 A, DC 5V/1A (USB 3.0 Supported)			
_	DVI-D In	DVI-D 2	4-pin x 1			
ERMINAL	Audio In (L/R)	Stereo Mini Jack (M3)	x 2 (Shared with PC In)			
1 🖹	PC In	Mini D-sub 15-	pin x 1 (Female)* <sup>2</sup>			
2	Audio In (L/R)	Stereo Mini Jack (M3) x 2 (Shared with DVI-D In)				
찉	Audio Out	Stereo Mini Jack (M3) x 1				
-	Serial In	D-sub 9-pin x 1, RS232C Compatible				
	LAN	RJ45 x 1, 10 BASE-T / 100 BASE-TX, Compatible with PJLink™				
	DIGITAL LINK	RJ45 x 1, 100 BASE-TX, Compatible with long reach mode and PJLink™				
	IR In/Out	Stereo Mini Jack (M3) x 1 / x 1				
	Function Slot	x1 (Intel*SDM Specification Capability)				
	Power Requirements	220-240 V AC	, 50 Hz/60 Hz			
	Power Consumption	685 W	480 W			
	Power Off Condition	Approx. 0.3 W	Approx. 0.3 W			
	Stand-by Condition	Approx. 0.5 W	Approx. 0.5 W			
	Dimensions (W x H x D)	2194 x 1249 x 90 *mm (86.35" x 49.15" x 3.54"*)	1928 x 1099 x 86 *mm (75.91" x 43.27" x 3.39" *)			
	Carton Size (W x H x D)	2513 x 1704 x 450 mm (98.9" x 67.1" x 17.7")	2224 x 1427 x 373 mm (87.6" x 56.2" x 14.7")			
A L	Bezel Width	16.0 mm (0.63") (T/B/L/R)	15.2 mm (0.6") (T/B/L/R)			
GENERAL	Weight	Approx. 90.0 kg (198.5 lbs.)	Approx. 66.0 kg (145.5 lbs.)			
Z	Gross Weight	Approx.138.0 kg (304.3 lbs.)	Approx. 89.0 kg (196.3 lbs.)			
ä	Pitch for Wall-Hanging	800 x 500 mm (31.5" x 19.7") VESA Compliant	600 x 400 mm (23.6" x 15.8") VESA Compliant			
	Protective Glass	_	_			
	Built-in Speaker	20 W [10 \	W + 10 W]			
	Orientation	Landscape	e/Portrait			
	Tilting Angle	0-20 degrees forward/backward	with landscape/portrait setting			
	Operating Environment	Temperature: 0 °C to 40 °C (32°F to 104°F)	/ Humidity: 20% to 80% (Non-condensation)			
	Storage Environment	Temperature : -20 °C to 60 °C (-4°F to 140°F)	/ Humidity: 20% to 80% (Non-condensation)			
	Operating Time*3	24 h,	-			
	3G-SDI Terminal Board	TY-SB01SS	TY-SB01SS			
S	Wall-hanging Bracket	TY-WK98PV1	TY-WK98PV1			
ō	Early Warning Software*4	ET-SWA100/105 Series	ET-SWA100/105 Series			
OPTIONS	Digital Interface Box	ET-YFB100G	ET-YFB100G			
P	DIGITAL LINK Switcher	ET-YFB200G	ET-YFB200G			
	Auto Display Adjustment Upgrade Kit*5	TY-VUK10	TY-VUK10			

<sup>\*1:</sup> HDCP2.2 supported. \*2: RGB/YPbPr switchable.

### A wide range of professional applications





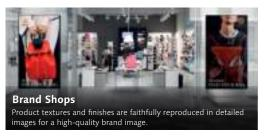
Standard





24-hour operation.







<sup>\*3:</sup> In case of long time, the moving image is recommended to be displayed. If you display a still picture for an extended period, the image retention might remain on the screen. However, image retention can gradually disappear by displaying a moving images.

<sup>\*4:</sup> Multi Monitoring & Control Software Ver.2.0 or later is required. Part number suffix may differ depending on the license type.

<sup>\*5:</sup> Download the latest Video Wall Manager from Global Website in advance. (https://panasonicnet/cns/prodisplays/download/software/vwm/)

<sup>★</sup> The handle part excluded, the thickness is 81 mm (3.17": TH-98SQ1)/76 mm (2.99": TH-86SQ1).

# SQ1 Series













Standard



Model no.	TH-75SQ1	TH-65SQ1	TH-55SQ1	TH-49SQ1
Screen size (Diagonal)/Aspect Ratio	75-inch (1892.7 mm)/16:9	65-inch (1638.9 mm) /16:9	55-inch (1387.8 mm) /16:9	49-inch (1232.0 mm) /16:9
Panel Type	IPS/Edge LED	IPS/Edge LED	IPS/Edge LED	IPS/Edge LED
Effective Display Area (W x H)	1649.6 x 927.9 mm (64.94" x 36.53")	1428.4 x 803.5 mm (56.23" x 31.63")	1209.6 x 680.4 mm (47.62" x 26.78")	1073.8 x 604.0 mm (42.27" x 23.77")
Resolution (H x V)	3840 x 2160	3840 x 2160	3840 x 2160	3840 x 2160
Brightness	500 cd/m <sup>2</sup>	500 cd/m <sup>2</sup>	500 cd/m <sup>2</sup>	500 cd/m <sup>2</sup>
Contrast Ratio	1200:1	1100:1	1100:1	1100:1
Response Time	8.0 ms (G to G)	8.0 ms (G to G)	8.0 ms (G to G)	8.0 ms (G to G)
Viewing Angle (Horizontal/Vertical)	178° / 178° (CR≥10)	178° / 178° (CR≥10)	178° / 178° (CR≥10)	178° / 178° (CR≥10)
Panel Surface Treatment	Anti-Glare (Haze 28 %)	Anti-Glare (Haze 28 %)	Anti-Glare (Haze 28 %)	Anti-Glare (Haze 28 %)
HDMI In	HDMI TYPE A Connecto	r x 2 (HDCP2.2 supported)	HDMI TYPE A Connector x 2 (F	HDCP2.2 supported)
DisplayPort In		DCP2.2 supported)*1	DisplayPort x 1 (HDCP2.	
DisplayPort Out		DCP1.4 supported)*1	DisplayPort x 1 (HDCP1.	
USB		//2 A, DC 5V/1A (USB 3.0 Supported)	USB Connector (TYPE-A) x 2, DC 5 V/2 A,	
DVI-D In		0 Compliant), HDCP 1.1 compatible	DVI-D 24-pin x 1 (DVI Revision 1.0 Compliant), HDCP 1.1 compatible	DVI-D 24-pin x 1
Audio In (L/R)		x 2 (Shared with PC In)	Stereo Mini Jack (M3) x 2 (Shared with PC In)	Stereo Mini Jack (M3) x 2 (Shared with PC In)
PC In		-pin x 1 (Female)	Mini D-sub 15-pin x	
Audio In (L/R)		2 (Shared with DVI-D In)	Stereo Mini Jack (M3) x 2 (Shi	
Audio Out		15 W) 10% THD	30 W (15 W + 15 W)	
Serial In	_	RS232C Compatible	D-Sub 9-pin x 1, RS232	
DIGITAL LINK		e with long reach mode and PJLink™	RJ45 x 1, 100 BASE-TX, Compatible with	
LAN	_	SE-TX, Compatible with PJLink <sup>TM</sup>	RJ45 x 1, 10 BASE-T / 100 BASE-TX,	
IR In/Out		ck (M3) x 1/ x 1	Stereo Mini Jack (M	•
Function Slot		W specification)	x1 (Intel® SDM spec	•
Power Requirements	220-240 V AC, 50 Hz/60 Hz	220-240 V AC, 50 Hz/60 Hz	220-240 V AC, 50 Hz/60 Hz	220-240 V AC, 50 Hz/60 Hz
Power Consumption	385 W (TBD)	320 W	300 W	220-240 V AC, 50 H2/60 H2
Power Off Condition				Approx. 0.5 W
Stand-by Condition	Approx. 0.3 W	Approx. 0.3 W	Approx. 0.3 W	
Dimensions (W x H x D)	Approx. 0.5 W	Approx. 0.5 W	Approx. 0.5 W	Approx. 0.3 W
	1681 x 959 x 73 mm (66.15" x 37.75" x 2.87")	1458 x 836 x 77 mm (57.40" x 32.90" x 3.02")	1240 x 714 x 74 mm (48.82" x 28.09" x 2.91")	1104 x 637 x 73 mm (43.48" x 25.08" x 2.88")
Carton Size (W x H x D)	1832 x 1283 x 280 mm (72.13" x 50.52" x 11.03")	1642 x 1037 x 248 mm (64.7" x 40.9" x 9.8")	1404 x 879 x 203 mm (55.3" x 34.6" x 8.0")	1248 x 800 x 185 mm (49.2" x 31.5" x 7.8")
Bezel Width	T/B/L/R :14.8 mm (0.58")	T:12.2 mm (0.48"), B:15.8 mm (0.62"), L/R:12.7 mm (0.50")	T:12.2 mm (0.48"), B:15.8 mm (0.62"), L/R:12.7 mm (0.50")	T/B:14.2 mm (0.56"), L/R:12.9 mm (0.51")
Weight	Approx. 56.0 kg (123.5 lbs.)	Approx. 36.0 kg (79.4 lbs.)	Approx. 25.5 kg (56.3 lbs.)	Approx. 21.0 kg (46.3 lbs.)
Gross Weight	Approx. 71.0 kg (156.6 lbs.)	Approx. 47.0 kg (103.7 lbs.)	Approx. 34.0 kg (75.0 lbs.)	Approx. 27.0 kg (59.6 lbs.)
Pitch for Wall-Hanging	VESA compliant 600 x 400 mm (23.6" x 15.8")	VESA compliant 400 x 400 mm (15.8" x 15.8")	VESA compliant 400 x 400 mm (15.8" x 15.8")	VESA compliant 400 x 400 mm (15.8" x 15.8")
Built-in Speaker	Yes	Yes	Yes	Yes
Orientation	Landscape	/Portrait*2	Landscape/Portrait*2	Landscape/Portrait*2
Tilting Angle*3	Landscape setting: 0 - 45 degrees forward/backward Portrait setting: 0 - 20 degrees forward/backward	Landscape setting: 0 - 45 degrees forward/backward Portrait setting: 0 - 45 degrees forward/backward	Landscape setting: 0 - 45 degree Portrait setting: 0 - 45 degrees	
Operating Environment	Temperature: 0 °C to 40 °C (32 °F to 10 Humidity: 20 % to 80		Temperature: 0 °C to 40 °C (32 °F to 104 °F)' Humidity: 20 % to 80 % (N	
Storage Environment	Temperature: -20 °C to 60 °C (-4 °F to 140 °F		Temperature: -20 °C to 60 °C (-4 °F to 140 °F), Hui	
Operating Time*6	24 h		24 h/day	
3G-SDI Terminal Board	TY-SB01SS	TY-SB01SS	TY-SB01SS	TY-SB01SS
Pedestal	TY-ST55PE9	TY-ST0133	TY-ST55PE9	TY-ST43PE9
Wall-Hanging Bracket	TY-WK98PV1	TY-WK98PV1	11-51337E3	11-31437E7
			ET VEDAGG	ET VERAGO
Digital Interface Box	ET-YFB100G	ET-YFB100G	ET-YFB100G	ET-YFB100G
DIGITAL LINK Switcher	ET-YFB200G	ET-YFB200G	ET-YFB200G	ET-YFB200G
Early Warning Software*7	ET-SWA100/105 Series	ET-SWA100/105 Series	ET-SWA100/105 Series	ET-SWA100/105 Series
Auto Display Adjustment Upgrade Kit*	TY-VUK10	TY-VUK10	TY-VUK10	TY-VUK10

<sup>\*1:</sup> Input: HDCP 2.2 Output: NG / Input: HDCP 1.4 Output: HDCP 1.4 / Input: No HDCP Output: No HDCP

12GSDI Terminal Board TY-SB01QS

This SDI terminal board is able to input 12G-SDI signals into displays and are perfectly compatible with all our SDM enabled Displays.

\*This terminal board is supported only when the main software version of the display is 3.5000 or later and the sub software version of the display is 03.50 or later. For updates, please contact your Panasonic dealer.

<sup>\*2:</sup> When installing the display vertically, be sure that the power indicator comes to the right side.

<sup>\*3:</sup> Please contact your sales representative with regard to the tilt angle before installation.

<sup>\*4:</sup> For up to 1400 m (4593 ft) attitude.

<sup>\*5:</sup> For between 1400m (4593 ft) to 2800 m (9186 ft) attitude.

<sup>\*6:</sup> In case of long time, the moving image is recommended to be displayed. If you display a still picture for an extended period, the image retention might remain on the screen. However, image retention can gradually disappear by displaying a moving images.

\*7: Multi Monitoring & Control Software Ver. 2.1 or later is required. Part number suffix may differ depending on the license type.

\*8: Download the latest Video Wall Manager from Global Website in advance. (https://panasonic.net/cns/prodisplays/download/software/wwm/)

### SQE2 Series

Available from March







	Model no.	TH-98SQE2	TH-86SQE2	TH-75SQE2
	Screen Size (Diagonal)/Aspect Ratio	98-inch (2476.9 mm)/16:9	86-inch (2174.2 mm)/16:9	75-inch class/16:9
_	Effective Display Area (W x H)	2158.8 x 1214.3 mm	1895.0 x 1065.9 mm	1649.6 x 927.9 mm (64.94" x 36.53")
当	Resolution (H x V)	3840 x 2160	3840 x 2160	3840 x 2160
PANI	Brightness (Typ)	500 cd/m <sup>2</sup>	500 cd/m <sup>2</sup>	500 cd/m2
	Contrast Ratio	1200:1	1100:1	1200:1
۲	Dynamic Contrast Ratio	50000:1	50000:1	50000:1
DISPLAY	Response Time	8.0 ms (G to G)	8.0 ms (G to G)	8.0 ms (typ.)
	Viewing Angle (Horizontal/Vertical)	178°/178° (CR>10)	178° / 178° (CR≥10)	178° / 178° (CR>10)
	Panel Surface Treatment	Anti-Glare (Haze 25 %)	Anti-Glare Low Reflection (Haze 28 %)	Anti-Glare (Haze 25 %)
	HDMI In/DIGITAL Out	HDMI (HDCP2.2) x 4	/ HDMI (HDCP2.2) x 1	HDMI (HDCP2.2) x 4 / HDMI (HDCP2.2) x 1
	DisplayPort In	Display	Port x 1	DisplayPort x 1
	USB	USB Type-A x 2, USB Type-A (Intern	al) x 1, USB Type-C (DC 5 V/3 A) x 1	USB Type-A x 2, USB Type-A (Internal) x 1, USB Type-C (DC 5 V/3 A) x 1
AL	Audio Out	Stereo Mini Jack (φ3.	5 mm) x 1, SPDIF x 1	Stereo Mini Jack (φ3.5 mm) x 1, SPDIF x 1
Z	Serial In	Stereo Mini Jack(φ3.5 mm	) x 1, RS-232C Compatible	Stereo Mini Jack (φ3.5 mm) x 1, RS-232C Compatible
RMIN	LAN	RJ45 x 1, 10BASE-T/10	OBASE-TX/1000BASE-T	RJ45 x 1, 10BASE-T/100BASE-TX/1000BASE-T
Щ	IR In	Stereo Mini Jac	k (φ3.5 mm) x 1	Stereo Mini Jack (φ3.5 mm) x 1
	Function Slot	Intel® SDM stand	dard (66 W(TBD))	Intel® SDM standard (66 W(TBD))
	Wi-Fi	Yes (USE	Dongle)	Yes (Built-in) IEEE 802.11 a/b/g/n Dual, Wi-Fi certificated
	Bluetooth	Yes (USB Dongle) Bl	uetooth5.1 with BLE	Yes (USB Dongle) Ver4.2, HID, A2DP
	Power Requirements	AC 110 - 240 V 50 Hz / 60 Hz TBD	AC 110 - 240 V 50 Hz / 60 Hz	AC 110 - 240 V 50 Hz / 60 Hz
	Power Consumption	TBD	TBD	TBD
	Power Off Condition	TBD	TBD	TBD
	Stand-by Condition	TBD	TBD	TBD
	Dimensions (W x H x D)*1	2216 x 1271 x 99 mm (87.25" x 50.02" x 3.87")	1929 x 1100 x 81 mm (75.91" x 43.28" x 3.16")	1684 x 968 x 100 mm (66.28" x 38.09" x 3.92")
	Carton Size (W x H x D)	2435 x 1684 x 387 mm (95.87" x 66.30" x 15.24")	2163 x 1405 x 380 mm (85.16" x 55.32" x 14.96")	1948 x 1170 x 210 mm (76.70" x 46.07" x 8.27")
	Bezel Width	28.2 mm (1.11") (T/R/L/R)	15.3 mm (0.6") (T/R/L/R)	15.7 mm (0.62") (T/R/L), 21.5 mm (0.85") (B)
	Weight	Approx. 99.8 kg (220.1 lbs.)	Approx. 62.9 kg (138.7 lbs.)	Approx. 37.4 kg (82.5 lbs.)
_	Gross Weight	TBD	TBD	TBD
₹	Pitch for Wall-Hanging	VESA Compliant 800 x 400 mm,	VESA Compliant 600 x 400 mm,	VESA Compliant 600 x 400 mm,
SENERA		Installed by: M8 screws	Installed by: M8 screws	Installed by: M8 screws
픙	Built-in Speaker	(6 W )	< 2) x 2	(6 W x 2) x 2
	Orientation*2		e/Portrait	Landscape/Portrait
	Tilting Angle*3	20 degrees forward and backwar	d with landscape/portrait setting	20 degrees forward and backward with landscape/portrait setting
	Operating Environment	Temperature: 0 °C to 40 °C (32 °F to 104 0 °C to 35 °C (32 °F to 95 °F) for between 14 Humidity: 20 % to 80 % (No Condensatio		Temperature: $0$ °C to $40$ °C (32 °F to $104$ °F) for up to $1400$ m ( $4593$ ft) altitude)/ $0$ °C to $35$ °C ( $32$ °F to $95$ °F) for between $1400$ m to $2800$ m ( $4593$ ft to $9186$ ft) altitude Humidity: $20$ % to $80$ % (No Condensation), Altitude: lower than $2800$ m ( $9186$ ft)
	Storage Environment	Temperature: -20 °C to 60 °C (-4 °F to 140 °F	), Humidity: 20 % to 80 % (No Condensation)	Temperature: -20 °C to 60 °C (-4 °F to 140 °F), Humidity: 20 % to 80 % (No Condensation)
	Operating Time*4	24 h		24 h/day
	HTML Browser	HTML5	(Vwed)	HTML5 (Vwed)
	Android-OS		es	Yes
NS	12G-SDI Terminal Board*5	TY-SB01QS	TY-SB01QS	TY-SB01QS
PTION	Wireless Presentation System Receiver Board	TY-SB01WP	TY-SB01WP	TY-SB01WP
ᆸ	DIGITAL LINK Board*6	TY-SB01DL	TY-SB01DL	TY-SB01DL
0	Early Warning Software*7	ET-SWA100/105 Series	ET-SWA100/105 Series	T-SWA100/105 Series



Standard

Equipped with a DisplayPort input and output and Wi-Fi to enable wireless transmission with a PC. In addition to storefront signage, the SQE2 Series meets a wide range of applications such as a conference monitor and surveillance monitor



### Preinstalled HTML5 Browser Allows for Easy Signage Updates

The SQE2 series is preinstalled with the Android-based HTML5 browser. So, it can serve as signage without an external device, such as a set-top box or PC, or without a connection cable.



<sup>\*1:</sup> Not including remote controller sensor box.

<sup>\*2:</sup> When installing the Display vertically, be sure to rotate clockwise and install.

<sup>\*3:</sup> Please contact your sales representative with regard to the tilt angle before installation.

<sup>\*4:</sup> Displaying a still image for a long time may cause burn-in (image persistence artifacts), it could be mitigated when display video image.

<sup>\*5:</sup> Some functions are not supported.

<sup>\*6:</sup> LAN control is not supported.

<sup>\*7:</sup> Multi Monitoring & Control Software Ver. 2.1 or later is required. Suffix of the part number may differ depending on the license type.

# SQE2 Series

### Standard

Available from March















Model no.	TH-65SQE2	TH-55SQE2	TH-50SQE2	TH-43SQE2	
Screen Size (Diagonal)/Aspect Ratio	65-inch class/16:9	55-inch class/16:9	50-inch class/16:9	43-inch class/16:9	
Effective Display Area (W x H)	1428.4 x 803.5 mm (56.23" x 31.63")	1209.6 x 680.4 mm (47.62" x 26.78")	1095.8 x 616.4 mm (43.14" x 24.26")	941.1 x 529.4 mm (37.05" x 20.84")	
Resolution (H x V)	3840 x 2160	3840 x 2160	3840 x 2160	3840 x 2160	
Brightness (Typ)	500 cd/m2	500 cd/m2	500 cd/m2	500 cd/m2	
Contrast Ratio	1200:1	1200:1	5000:1	1200:1	
Dynamic Contrast Ratio	50000:1	50000:1	50000:1	50000:1	
Response Time	8.0 ms (typ.)	8.0 ms (typ.)	9.5 ms (typ.)	8.0 ms (typ.)	
'iewing Angle (Horizontal/Vertical)	178° / 178° (CR>10)	178° / 178° (CR>10)	178° / 178° (CR>10)	178° / 178° (CR>10)	
Panel Surface Treatment	Anti-Glare (Haze 25 %)	Anti-Glare (Haze 25 %)	Anti-Glare (Haze 25 %)	Anti-Glare (Haze 25 %)	
IDMI In/DIGITAL Out	HDMI (HDCP2.2) x 4 / HDMI (HDCP2.2) x 1	HDMI (HDCP2.2) x 4 / HDMI (HDCP2.2) x 1	HDMI (HDCP2.2) x 4 .	/ HDMI (HDCP2.2) x 1	
isplayPort In	DisplayPort x 1	DisplayPort x 1	Display	Port x 1	
ISB	USB Type-A x 2, USB Type-A (Internal) x 1, USB Type-C (DC 5 V/3 A) x 1	USB Type-A x 2, USB Type-A (Internal) x 1, USB Type-C (DC 5 V/3 A) x 1	USB Type-A x 2, USB Type-A (Intern	al) x 1, USB Type-C (DC 5 V/3 A) x 1	
audio Out	Stereo Mini Jack (φ3.5 mm) x 1, SPDIF x 1	Stereo Mini Jack (φ3.5 mm) x 1, SPDIF x 1	Stereo Mini Jack (φ3.	* **	
erial In	Stereo Mini Jack (φ3.5 mm) x 1, RS-232C Compatible	Stereo Mini Jack (ø3.5 mm) x 1, RS-232C Compatible	Stereo Mini Jack (φ3.5 mm	x 1. RS-232C Compatible	
AN	RJ45 x 1, 10BASE-T/100BASE-TX/1000BASE-T	RJ45 x 1. 10BASE-T/100BASE-TX/1000BASE-T	RJ45 x 1. 10BASE-T/10	•	
R In	Stereo Mini Jack (φ3.5 mm) x 1	Stereo Mini Jack (φ3.5 mm) x 1	Stereo Mini Jac	k (φ3.5 mm) x 1	
unction Slot	Intel® SDM standard (66 W(TBD))	Intel® SDM standard (66 W(TBD))	Intel® SDM standard (66 W(TBD))	Intel® SDM standard (50 W)	
Wi-Fi		Yes (Built-in) IEEE 802.11 a/b/g/n Dual, Wi-Fi certificated	Yes (Built-in) IEEE 802.11 a/	I .	
Bluetooth	Yes (USB Dongle) Ver4.2, HID, A2DP	Yes (USB Dongle) Ver4.2, HID, A2DP	Yes (USB Dongle)	9	
Power Requirements	AC 110 - 240 V 50 Hz / 60 Hz	AC 110 - 240 V 50 Hz / 60 Hz	AC 110 - 240 V 50 Hz / 60 Hz	AC 110 - 240 V 50 Hz / 60 Hz	
Power Consumption	TBD	TBD	TBD	TBD	
Power Off Condition	TBD	TBD	TBD	TBD	
Stand-by Condition	TBD	TBD	TBD	TBD	
Dimensions (W x H x D)*1	1456 x 835 x 96 mm (57.32" x 32.84" x 3.78")	1236 x 710 x 84 mm (48.64" x 27.92" x 3.28")	1121 x 646 x 83 mm (44.12" x 25.43" x 3.27")	964 x 555 x 83 mm (37.92" x 21.85" x 3.26")	
Carton Size (W x H x D)	TBD	1369 x 874 x 165 mm (53.90" x 34.41" x 6.50")	TBD	TBD	
ezel Width	12.9 mm (0.51") (T/R/L), 16.1 mm (0.63") (B)	11 mm (0.43") (T/R/L), 13.8 mm (0.54") (B)	10 mm (0.39") (T/R/L), 15.5 mm (0.61") (B)	8.4 mm (0.33") (T/R/L), 12 mm (0.47") (B)	
Veight	TBD	TBD	TBD	TBD	
iross Weight	TBD	TBD	TBD	TBD	
itch for Wall-Hanging	VESA Compliant 600 x 400 mm,	VESA Compliant 400 x 400 mm,	VESA Complian	t 200 x 200mm.	
	Installed by: M6 screws	Installed by: M6 screws	Installed by		
Built-in Speaker	· · · · · · · · · · · · · · · · · · ·	V x 2	10 W x 2	8 W x 2	
Orientation*2		pe/Portrait		e/Portrait	
ilting Angle*3		rd with landscape/portrait setting	45 degrees forward and backward with landscape/portrait setting		
Operating Environment	Temperature: 0 °C to 40 °C (32 °F to 104 0 °C to 35 °C (32 °F to 95 °F) for between 14	1°F) for up to 1400 m (4593 ft) altitude)/ .00 m to 2800 m (4593 ft to 9186 ft) altitude on), Altitude: lower than 2800 m (9186 ft)	9	F°F) for up to 1400 m (4593 ft) altitude)/ 00 m to 2800 m (4593 ft to 9186 ft) altitude	
Storage Environment	Temperature: -20 °C to 60 °C (-4 °F to 140 °F	), Humidity: 20 % to 80 % (No Condensation)	Temperature: -20 °C to 60 °C (-4 °F to 140 °F	), Humidity: 20 % to 80 % (No Condensation)	
Operating Time*4	24 h		·	ı/day	
HTML Browser		(Vwed)		HTML5 (Vwed)	
Android-OS		es		es	
2G-SDI Terminal Board*5	TY-SB01QS	TY-SB01QS	TY-SB01OS	TY-SB01OS	
Vireless Presentation System Receiver Board	TY-SB01WP	TY-SB01WP	TY-SB01WP	TY-SB01WP	
DIGITAL LINK Board*6	TY-SB01DL	TY-SB01DL	TY-SB01DL	TY-SB01DL	
Early Warning Software*7	ET-SWA100/105 Series	ET-SWA100/105 Series	ET-SWA100/105 Series	ET-SWA100/105 Series	

<sup>\*1:</sup> Not including remote controller sensor box.
\*2: When installing the Display vertically, be sure to rotate clockwise and install.

<sup>\*3:</sup> Please contact your sales representative with regard to the tilt angle before installation.

<sup>\*4:</sup> Displaying a still image for a long time may cause burn-in (image persistence artifacts), it could be mitigated when display video image. \*5: Some functions are not supported.

<sup>\*6:</sup> LAN control is not supported.

<sup>\*7:</sup> Multi Monitoring & Control Software Ver. 2.1 or later is required. Suffix of the part number may differ depending on the license type.

# EQ2 Series











Standard



Model no.	TH-86EQ2	TH-75EQ2	TH-65EQ2	TH-55EQ2
Screen Size (Diagonal)/Aspect Ratio	86-inch (2174.2 mm) /16:9	75-inch (1892.7 mm) /16:9	65-inch (1638.9 mm) /16:9	55-inch (1387.8 mm) /16:9
Effective Display Area (W x H)	1895.0 x 1065.9 mm (74.60" x 41.96")	1649.6 x 927.9 mm (64.94" x 36.53")	1428.4 x 803.5 mm (56.23" x 31.63")	1209.6 x 680.4 mm (47.62" x 26.78")
Resolution (H x V)	3840 x 2160	3840 x 2160	3840 x 2160	3840 x 2160
Brightness (Typ)	500 cd/m <sup>2</sup>	500 cd/m²	500 cd/m <sup>2</sup>	500 cd/m <sup>2</sup>
Contrast Ratio	1200:1	1200:1	1200:1	1200:1
Dynamic Contrast Ratio	50000:1	50000:1	50000:1	50000:1
Response Time	8.0 ms (G to G)			
Viewing Angle (Horizontal/Vertical)	178°/178° (CR>10)	178°/178° (CR>10)	178°/178° (CR>10)	178°/178° (CR>10)
Panel Surface Treatment	Anti-Glare (Haze 25 %)			
HDMI In	HDMI TYPE-A Connector	x 3 (HDCP2.2 supported)	HDMI TYPE-A Connector >	3 (HDCP2.2 supported)
Audio In (L/R)	Stereo Mini Jack (φ3.5 mm)	x 1 (Shared with AV/PC In)	Stereo Mini Jack (φ3.5 mm)	x 1 (Shared with AV/PC In)
PC In	Mini D-sub 15-		Mini D-sub 15-p	in x 1 (Female)
Audio In (L/R)	Stereo Mini .		Stereo Mini Ja	
USB	Type A: DC 5 V/1 A,		Type A: DC 5 V/1 A, U	
	Type A: DC 5 V/2 A,		Type A: DC 5 V/2 A, L	
	Type C: max ~ 60W (Power Delivery compatible), USB2	.0 is supported, DisplayPort Alternate mode compatible	Type C: max ~ 60W (Power Delivery compatible), USB2.	0 is supported, DisplayPort Alternate mode compatible
Serial In	D-sub 9-pin x 1, RS	S-232C Compatible	D-sub 9-pin x 1, RS-	232C Compatible
DIGITAL LINK		-	· -	'
LAN	RJ45 x 1, RJ45 10B	ASE-T/100BASE-TX	RJ45 x 1, RJ45 10BA	SE-T/100BASE-TX
IR In/Out	Stereo Mini Jac	k (M3) x 1 / x 1	Stereo Mini Jack	(M3) x 1 / x 1
Audio Out	Stereo Mini .	lack (M3) x 1	Stereo Mini Ja	ack (M3) x 1
SLOT	SDM-S / SDM-L, 3.3 V/m	ax.1.1 A, 12 V/max 5.5 A	SDM-S / SDM-L, 3.3 V/max.1.1 A, 12 V/max 5.5 A	
Power Requirements	AC 110 - 240 V 50 Hz / 60 Hz	AC 110 - 240 V 50 Hz / 60 Hz	AC 110 - 240 V 50 Hz / 60 Hz	AC 110 - 240 V 50 Hz / 60 Hz
Power Consumption	580 W	385 W	340 W	280 W
Power Off Condition	Approx. 0.3 W	Approx. 0.3 W	Approx. 0.3 W	Approx. 0.3 W
Stand-by Condition	Approx. 0.5 W	Approx. 0.5 W	Approx. 0.5 W	Approx. 0.5 W
Dimensions (W x H x D*1)	1929 x 1100 x 96 mm (75.95" x 43.31" x 3.76")*1	1684 x 962 x 96 mm (66.28" x 37.87" x 3.76")*1	1463 x 838 x 94 mm (57.58" x 32.97" x 3.68")*1	1242 x 713 x 66 mm (48.89" x 28.06" x 2.60")*1
Carton Size (W x H x D)	2130 x 1321 x 248 mm (83.86" x 52.01"x 9.77")	1870 x 1143 x 280 mm (73.63" x 45.00" x 11.03")	1616 x 998 x 187 mm (63.63" x 39.30" x 7.37")	1350 x 860 x 160 mm (53.15" x 33.86" x 6.30")
Bezel Width	15.5 mm (0.61") (T/R/L/B)	14.9 mm (0.59") (T/R/L/B)	14.9 mm (0.59") (T/R/L/B)	13.9 mm (0.55") (T/R/L/B)
Weight	Approx. 50.7 kg (111.8 lbs.)	Approx.37.3 kg (82.2 lbs.)	Approx. 29.7 kg (65.5 lbs.)	Approx. 18.0 kg (39.7 lbs.)
Gross Weight	Approx. 71.0 kg (156.5 lbs.)	Approx. 51.0 kg (112.4 lbs.)	Approx. 40.0 kg (88.2 lbs.)	Approx. 25.0 kg (55.1 lbs.)
Pitch for Wall-Hanging	600 x 400 mm (23.6" x 15.8") VESA Compliant, M8 (Screw hole depth: 20 mm (0.8"))	600 x 400 mm (23.6" x 15.8") VESA Compliant, M8 (Scrnew hole depth:18 mm (0.7"))	VESA Compliant 400 x 400 mm (15.8" x 15.8"), M6 (Screw hole depth: 20 mm (0.8"))	VESA Compliant 400 x 400 mm (15.8" x 15.8"), M6 (Screw hole depth: 18 mm (0.7"))
Built-in Speaker	20 W [10	W + 10 W]	20 W [10 V	V + 10 WI
Orientation	Landscap	e/Portrait	Landscape	-
Tilting Angle*2	0-20 degrees forward / backward	with landscape / portrait setting	0-20 degrees forward/backward	
Operating Environment	Temperature: 0 °C to 40 °C (32 °F to 104		Temperature: 0 °C to 40 °C (32 °F to 104	1 1
- F 0	0 °C to 35 °C (32 °F to 95 °F) / Altitude 1400-2800 m [459		0 °C to 35 °C (32 °F to 95 °F) / Altitude 1400-2800 m [4593	
Storage Environment	Temperature: -20 °Cto 60 °C(-4 °F to 140 °F)	*	Temperature: -20 °C to 60 °C (-4°F to 140 °F)	
Operating Time*3	18 h		18 h/	,
Pedestal	_	TY-ST75PE9	TY-ST75PE9	TY-ST55PE9
Wall-hanging Bracket	TY-WK98PV1	TY-WK98PV1	TY-WK98PV1	_
Early Warning Software*4	ET-SWA100/105 Series	ET-SWA100/105 Series	ET-SWA100/105 Series	ET-SWA100/105 Series

<sup>\*1:</sup> Including handles.
\*2: Please contact your sales representative with regard to the tilt angle before installation.
\*3: In case of long time, the moving image is recommended to be displayed. If you display a still picture for an extended period, the image retention might remain on the screen. However, image retention can gradually disappear by displaying a moving images.
\*4. Multi Monitoring & Control Software Ver. 2.0 or later is required. Suffix of the part number may differ depanding on the licence type.

### EQ2 Series







	Model no.	TH-50EQ2	TH-43EQ2			
	Screen Size (Diagonal)/Aspect Ratio	50-inch (1257.3 mm) /16:9	43-inch (1079.8 mm) /16:9			
급	Effective Display Area (W x H)	1095.8 x 616.4 mm (43.14" x 24.26")	941.1 x 529.4 mm (37.05" x 20.84")			
Z	Resolution (H x V)	3840 x 2160	3840 x 2160			
I ₹	Brightness (Typ)	500 cd/m <sup>2</sup>	500 cd/m²			
>	Contrast Ratio	5000:1	1200:1			
≤	Dynamic Contrast Ratio	50000:1	50000:1			
DISPLAY PANEL	Response Time	9.5 ms (G to G)	8.0 ms (G to G)			
_	Viewing Angle (Horizontal/Vertical)	178°/178° (CR>10)	178°/178° (CR>10)			
	Panel Surface Treatment	Anti-Glare (Haze 25 %)	Anti-Glare (Haze 25 %)			
	HDMI In	HDMI TYPE-A Connector	x 3 (HDCP2.2 supported)			
	Audio In (L/R)	Stereo Mini Jack ( φ3.5 mm)	x 1 (Shared with AV/PC In)			
	PC In	Mini D-sub 15-	oin x 1 (Female)			
	Audio In (L/R)	Stereo Mini	lack (M3) x 1			
TERMINAL	USB	Type A: DC 5 V/1 A, Type A: DC 5 V/2 A, Type C: max ~ 60W (Power Delivery compatible), USB2				
≥	Serial In	D-sub 9-pin x 1, RS-232C Compatible				
H	DIGITAL LINK	_				
	LAN	RJ45 x 1, RJ45 10BASE-T/100BASE-TX				
	IR In/Out	Stereo Mini Jack (M3) x 1 / x 1				
	Audio Out	Stereo Mini Jack (M3) x 1				
	SLOT	SDM-S / SDM-L, 3.3 V/max.1.1 A, 12 V/max 5.5 A				
	Power Requirements	AC 110 - 240 V 50 Hz / 60 Hz	AC 110 - 240 V 50 Hz / 60 Hz			
	Power Consumption	255 W	225 W			
	Power Off Condition	Approx. 0.3 W	Approx. 0.3 W			
	Stand-by Condition	Approx. 0.5 W	Approx. 0.5 W			
	Dimensions (W x H x D*1)	1129 x 649 x 66 mm (44.43" x 25.56" x 2.60")	973 x 562 x 65 mm (38.31" x 22.10" x 2.56")			
	Carton Size (W x H x D)	1230 x 800 x 142 mm (48.43" x 31.50" x 5.60")	1070 x 673 x 141 mm (42.13" x 26.50" x 5.56")			
	Bezel Width	14.9 mm (0.59") (T/R/L/B)	13.9 mm (0.55") (T/R/L/B)			
٦	Weight	Approx. 15.5 kg (34.2 lbs.)	Approx. 11.7 kg (25.8 lbs.)			
~	Gross Weight	Approx. 21.0 kg (46.3 lbs.)	Approx. 16.0 kg (35.3 lbs.)			
GENERAL	Pitch for Wall-Hanging	VESA Compliant 400 x 400 mm (15.8" x 15.8"), M6 (Screw hole depth: 18 mm (0.7"))	VESA Compliant 200 x 200 mm (7.9" x 7.9"), M6 (Screw hole depth 16 mm (0.6"))			
	Built-in Speaker	_	W + 10 W]			
	Orientation		e/Portrait			
	Tilting Angle*2	0-20 degrees forward/backward	with landscape/portrait setting			
	Operating Environment	Temperature: 0 °C to 40 °C (32 °F to 104 °F) / for up to 1400 m (4593 ft) altitude, 0 °C to 35 °C (32 °F to 95 °F) / Altitude 1400-2800 m [4593 ft to 9186 ft] / Humidity: 20 % - 80 % (No condensation)				
	Storage Environment	Temperature: -20 °C to 60 °C (-4 °F to 140 °F)	/ Humidity: 20 % to 80 % (Non condensation)			
	Operating Time*3	18 h	/day			
NS	Pedestal	TY-ST43PE9	TY-ST43PE9			
OPTIONS	Wall-hanging Bracket	_	_			
P C	Early Warning Software*4	ET-SWA100/105 Series	ET-SWA100/105 Series			

<sup>\*1:</sup> Including handles.

#### USB pass through function to save time and effort in meeting preparation

USB devices can be connected to the display via a USB Type-A cable and controlled using a PC connected to the EQ2 via the USB Type-C port.

If a camera or speakerphone is permanently connected to the display in a conference room, a user can just plug in their PC and immediately control the device to start the meeting.



#### Supports the Next-Generation Intel® SDM Specification Slot Standard

The EQ2 Series is equipped with the new Intel® SDM specification slot standard that supports 4K signals.

It can be used with the receiver board version of Panasonic's wireless presentation system PressIT, or optional terminal boards such as 12G-SDI and DIGITAL LINK.





#### Enables writing on the display screen

The EQ2 Series is equipped with a whiteboard function. By setting the USB receiver of the mouse on the display, you can use the mouse to write on the display screen and zoom in/out.

This is useful for facilitating efficient meetings.



<sup>\*2:</sup> Please contact your sales representative with regard to the tilt angle before installation.

<sup>\*3:</sup> In case of long time, the moving image is recommended to be displayed. If you display a still picture for an extended period, the image retention might remain on the screen. However, image retention can gradually displaying a moving images.

might remain on the screen. However, image retention can gradually disappear by displaying a moving images.

\*4. Multi Monitoring & Control Software Ver. 2.0 or later is required. Suffix of the part number may differ depanding on the licence type.

# CQE2 Series

Available from March









Entry



Model no.	TH-98CQE2	TH-86CQE2	TH-75CQE2	TH-65CQE2
Screen Size (Diagonal)/Aspect Ratio	98-inch (2476.9 mm)/16:9	86-inch (2174.2 mm)/16:9	75-inch (1892.7 mm)/16:9	65-inch (1638.9 mm)/16:9
Backlight	Direct LED	Edge LED	Direct LED	Direct LED
Effective Display Area (W x H)	2158.8 x 1214.3 mm (84.99" x 47.80")	1895.0 x 1065.9 mm (74.60" x 41.96")	1649.6 x 927.9 mm (64.94" x 36.53")	1428.4 x 803.5 mm (56.23" x 31.63")
Resolution (H x V)	3840 x 2160	3840 x 2160	3840 x 2160	3840 x 2160
Brightness (Typ)	500 cd/m <sup>2</sup>	400 cd/m <sup>2</sup>	400 cd/m <sup>2</sup>	500 cd/m <sup>2</sup>
Contrast Ratio	1200:1	1200:1	1200:1	1200:1
Dynamic Contrast Ratio	50000:1	50000:1	50000:1	50000:1
Response Time	8.0 ms (G to G)	8.0 ms (G to G)	8.0 ms (G to G)	8.0 ms (G to G)
Viewing Angle (Horizontal/Vertical)	178°/178° (CR>10)	178°/178° (CR>10)	178°/178° (CR>10)	178°/178° (CR>10)
Panel Surface Treatment	Anti-Glare (Haze 25 %)	Anti-Glare (Haze 3 %)	Anti-Glare (Haze 1 %)	Anti-Glare (Haze 1 %)
HDMI In	HDMI TYPE A Conne	ector x 4 (HDCP 2.2)	HDMI TYPE A Connec	tor x 4 (HDCP 2.2)
USB	USB Connector (TYPE-A) x 2, (T	ype-C) x 1, Internal (Type-A) x 1	USB Connector (TYPE-A) x 2, (Type	e-C) x 1, Internal (Type-A) x 1
PC In	Mini D-sub 15-	pin x 1 (Female)	Mini D-sub 15-pi	n x 1 (Female)
Audio In (L/R)	Pin Jack	(L/R) x 1	Pin Jack (L	/R) x 1
Audio Out	Stereo Mini Jack (	M3) x 1, SPDIF x 1	Stereo Mini Jack (M	3) x 1, SPDIF x 1
Serial In	Stereo mini jack (Ф3.5 mm) x 1, RS-232C Compatible		D-sub 9-pin x 1 (Female),	RS-232C Compatible
LAN	RJ45 x 1 10BASE-T/100	DBASE-TX/1000BASE-T	RJ45 x 1 10BASE-T/100B	ASE-TX/1000BASE-T
IR In	Stereo mini jaci	x (Φ3.5 mm) x 1	Stereo mini jack (	Φ3.5 mm) x 1
Wi-Fi	Built-in IEEE 802.11 a/b/g/i	n/ac Dual Wi-Fi CERTIFIED	Built-in IEEEE 802.11 a/b/g/n/	ac Dual Wi-Fi CERTIFIED
Power Requirements	AC220-240 V 50 Hz / 60 Hz	AC220-240 V 50 Hz / 60 Hz	AC220-240 V 50 Hz / 60 Hz	AC220-240 V 50 Hz / 60 Hz
Power Consumption	TBD	TBD	TBD	TBD
Power Off Condition	TBD	TBD	TBD	TBD
Stand-by Condition	TBD	TBD	TBD	TBD
Dimensions (W x H x D) *	2216 x 1271 x 91 mm (87.25" x 50.02" x 3.55")	1929 x 1100 x 80 mm (75.91" x 43.28" x 3.13")	1684 x 968 x 100 mm (66.28" x 38.09" x 3.92")	1456 x 835 x 96 mm (57.32" x 32.84" x 3.78")
Carton Size (W x H x D)	2435 x 1684 x 387 mm (95.87" x 66.30" x 15.24")	2163 x 1405 x 380 mm (85.16" x 55.32" x 14.96")	1948 x 1170 x 210 mm (76.70" x 46.07" x 8.27")	TBD
Bezel Width	T/R/L 11 mm (0.43") B 13.8 mm (0.54")	T/R/L/B 15.3 mm (0.6")	T/R/L 15.7 mm (0.62") B 21.5 mm (0.85")	T/R/L 12.9 mm (0.51") B 16.1 mm (0.63")
Weight	99.4 kg / 219.2 lb	61.7 kg / 136.1 lbs	36.8 kg / 81.2 lbs	24.6 kg / 54.3 lbs
Gross Weight	TBD	TBD	TBD	TBD
Pitch for Wall-Hanging	VESA Compliant 800 x 400 mm (31.5" x 15.8")	VESA Compliant 600 x 400 mm (23.7" x 15.8")	VESA Compliant 600 x 400 mm (23.7" x 15.8")	VESA Compliant 600 x 400 mm (23.7" x 15.8")
Built-in Speaker	24 W [(6 W x 2) + (6 W x 2)] (10%THD)	24 W [(6 W x 2) + (6 W x 2)] (10%THD)	24 W [(6 W x 2) + (6 W x 2)] (10%THD)	20 W [10 W + 10 W] (10%THD)
Orientation .	Lands	scape	Landsca	ape
Tilting Angle*1	0 - 20 degrees forward with	h landscape setting (T.B.D.)	0 - 20 degrees forward with	andscape setting (T.B.D.)
Operating Environment	Temperature: 0 °C to 40 °C (32 °F to 104 0 °C to 35 °C (32 °F to 95 °F) for between 14		Temperature: 0 °C to 40 °C (32 °F to 104 ° 0 °C to 35 °C (32 °F to 95 °F) for between 140	F) for up to 1400 m (4593 ft) altitude)/
Storage Environment	Temperature: -20 °C to 60 °C (-4 °F to 140 °F	), Humidity: 20 % to 80 % (No Condensation)	Temperature: -20 °C to 60 °C (-4 °F to 140 °F),	Humidity: 20 % to 80 % (No Condensation)
Operating Time*2	24 h/day	16 h/day	16 h/d	

<sup>\*1:</sup> Please contact your sales representative with regard to the tilt angle before installation.
\*2: In case of long time, the moving image is recommended to be displayed. If you display a still picture for an extended period, the image retention might remain on the screen. However, image retention can gradually disappear by displaying a moving images.

<sup>★</sup> Excluding remote control receiver.

### CQE2 Series

#### Available from March









Model no.	TH-55CQE2	TH-50CQE2	TH-43CQE2
Screen Size (Diagonal)/Aspect Ratio	55-inch (1387.8 mm)/16:9	50-inch (1257.3 mm)/16:9	43-inch (1079.8 mm)/16:9
Backlight	Direct LED	Direct LED	Direct LED
Effective Display Area (W x H) Resolution (H x V)	1209.6 x 680.4 mm (47.62" x 26.78")	1095.8 x 616.4 mm (43.14" x 24.26")	941.1 x 529.4 mm (37.05" x 20.84")
Resolution (H x V)	3840 x 2160	3840 x 2160	3840 x 2160
Brightness (Typ)	500 cd/m <sup>2</sup>	500 cd/m2	500 cd/m2
Contrast Ratio	1200:1	5000:1	1200:1
Brightness (1yp) Contrast Ratio Dynamic Contrast Ratio Response Time	50000:1	50000:1	50000:1
Response Time	8.0 ms (G to G)	9.5 ms (G to G)	8.0 ms (G to G)
Viewing Angle (Horizontal/Vertical)	178°/178° (CR>10)	178°/178° (CR>10)	178°/178° (CR>10)
Panel Surface Treatment	Anti-Glare (Haze 1%)	Anti-Glare (Haze 3%)	Anti-Glare (Haze 1 %)
HDMI In	HDMI TYPE A Conne	ector x 4 (HDCP 2.2)	HDMI TYPE A Connector x 4 (HDCP 2.2)
USB	USB Connector (TYPE-A) x 2, (T	ype-C) x 1, Internal (Type-A) x 1	USB Connector (TYPE-A) x 2, (Type-C) x 1, Internal (Type-A) x 1
PC In	Mini D-sub 15-	pin x 1 (Female)	Mini D-sub 15-pin x 1 (Female)
Audio In (L/R) Audio Out Serial In	Pin Jack	(L/R) x 1	Pin Jack (L/R) x 1
Audio Out	Stereo mini jack (Φ3.	5 mm) x 1, SPDIF x 1	Stereo mini jack (Φ3.5 mm) x 1, SPDIF x 1
Serial In	Stereo mini jack (Ф3.5 mm	) x 1, RS-232C Compatible	Stereo mini jack (Φ3.5 mm) x 1, RS-232C Compatible
LAN	RJ45 x 1 10BASE-T/100	DBASE-TX/1000BASE-T	RJ45 x 1 10BASE-T/100BASE-TX/1000BASE-T
IR In	Stereo mini jack	(Φ3.5 mm) x 1	Stereo mini jack (Φ3.5 mm) x 1
Wi-Fi	Built-in IEEE 802.11 a/b/g/r	n/ac Dual Wi-Fi CERTIFIED	Built-in IEEE 802.11 a/b/g/n/ac Dual Wi-Fi CERTIFIED
Power Requirements	AC220-240 V 50 Hz / 60 Hz	AC220-240 V 50 Hz / 60 Hz	AC220-240 V 50 Hz/60 Hz
Power Consumption	TBD	TBD	TBD
Power Off Condition	TBD	TBD	TBD
Stand-by Condition	TBD	TBD	TBD
Dimensions (W x H x D)*	1236 x 710 x 68 mm (48.64" x 27.92" x 2.67")	1121 x 646 x 68 mm (44.12" x 25.43" x 2.66")	964 x 555 x 68 mm (37.92" x 21.85" x 2.66")
Carton Size (W x H x D)	1369 x 874 x 165 mm (53.90" x 34.41" x 6.50")	1215 x 775 x 165 mm (47.84" x 30.52" x 6.50")	1050 x 718 x 178 mm (41.34" x 28.27" x 7.01")
Bezel Width	T/R/L 11 mm (0.43") B 13.8 mm (0.54")	T/R/L 10 mm (0.39") B 15.5 mm (0.61")	T/R/L 8.4 mm (0.33") B 12 mm (0.47")
Weight	17.9 kg / 39.5 lbs	13.4 kg / 29.6 lbs	10.3 kg / 22.7 lbs
Weight Gross Weight	TBD	TBD	TBD
Pitch for Wall-Hanging	VESA Compliant 400 x 400 mm (15.8" x 15.8")	VESA Compliant 200 x 200 mm (7.9" x 7.9")	VESA Compliant 200 x 200 mm (7.9" x 7.9")
Pitch for Wall-Hanging Built-in Speaker	20 W [10 W + 10 W] (10%THD)	20 W [10 W + 10 W] (10%THD)	16 W [8 W + 8 W] (10%THD)
Orientation	Land	scape	Landscape
Tilting Angle*1	0-20 degrees forward	with landscape setting	0 - 20 degrees forward with landscape setting (T.B.D.)
Operating Environment		4°F) for up to 1400 m (4593 ft) altitude)/ 400 m to 2800 m (4593 ft to 9186 ft) altitude	Temperature: 0 °C to 40 °C (32 °F to 104 °F) for up to 1400 m (4593 ft) altitude)/ 0 °C to 35 °C (32 °F to 95 °F) for between 1400 m to 2800 m (4593 ft to 9186 ft) altitud
Storage Environment	Temperature: -20 °C to	* **	Temperature: -20 °C to 60 °C (-4 °F to 140 °F),
	Humidity: 20 % to 80		Humidity: 20 % to 80 % (No Condensation)
Operating Time*2	16 h	/day	16 h/day

<sup>\*1:</sup> Please contact your sales representative with regard to the tilt angle before installation.

★ Excluding remote control receiver.

### Entry

# Standard equipped with an abundance of terminals. Optimal as a conference room DISPLAY

The CQE2 Series is equipped with four HDMI input terminals. USB type-A and Type-C. It is also equipped with Wi-Fi, and can conduct wireless transmission with a PC. Display Internet-based information and smoothly alternate presenters during a meeting.



### Preinstalled HTML5 Browser Allows for Easy Signage Updates

The CQE2 series is preinstalled with the HTML5 browser. So, it can serve as signage without an external device, such as a set-top box or PC, or without a connection cable.



<sup>\*2:</sup> In case of long time, the moving image is recommended to be displayed. If you display a still picture for an extended period, the image retention might remain on the screen. However, image retention can gradually disappear by displaying a moving images.

SQ1H SQ1

#### Elaborate 4K Picture Quality down to the Tiniest Details

SQ1 SQE2 EQ2

With approximately 8,290,000 pixels, about four times the pixels of a Full-HD display, images are highly detailed. This dynamic, large-screen display achieves true-to-life finely nuanced images. With an optimal viewing distance of 1.5 times the screen height, the 4K display renders the information you want to transmit with excellent clarity.



\* Images are simulated

#### Supports HDR and **BT.2020 Emulation**

SO1H SO1

The SQ1H, and SQ1 Series supports HDR (High Dynamic Range) (PQ and HLG). Image reproduction is stunning, from deepest black to sparkling bright highlights. Additionally, they have emulation mode for BT.2020. This enables an emulation display to support the wide color gamut of the ITU-R BT.2020 standard

#### **Supports the Next-Generation** Intel® SDM Specification Slot Standard

SQ1H SO1 SOE2 EQ2

The SQ1H/SQ1/SQE2 Series is equipped with the new Intel® SDM specification slot standard that supports 4K signals. Combined with the interface board, you can easily use a built-in PC and add various interfaces.

# intel


SQ1H SQ1

#### High Color Reproduction (6-Axis & 12-Axis Color Correction)

The color space on LCD displays tends to narrow when the luminance level drops, and it's often accompanied by color phase shifts. Six Axis Coordinate Correction applies image processing to balance the six axes of the three primary colors (RGB) and their complementary colors (CMY). Further, in the SO1 Series, the color temperature, shade, and brightness parameters of individual images can be adjusted for red, green, and blue, and their complementary colors, cyan, magenta, and yellow. This keeps the intermediate shades of extremely fine colors vibrant and lifelike.







\* Images are simulated

SQ1

### Dynamic Signage is Possible with the Portrait Zoom

Split the content from image sources, and enlarge the display in a portrait orientation. There is no need to use a special device, such as a processor, while creating content from various images. Placing three 65-inch models vertically creates a display equivalent to 112 inches. This enables highly visible store signage.

\* The picture quality may be degraded when the image is enlarged.



One image can be divided into three and the sres selected.





Three units are combined for large-screen signage

\*These functions on the 98/86SQ1 models are compatible with the Software Main Version 3.0000

#### Easy Display of Images Optimized for the Display Content

Conventional display panels are preset with display modes such as Standard and Dynamic. The SQ1H, and SQ1 Series comes with an extensive display menu to let you select the most suitable mode for the content to be displayed and the viewing environment. You can select the best mode for the video source and the place of display.



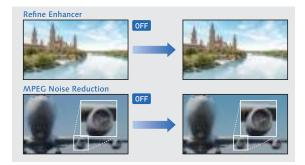
\*Although the term "DICOM" is used, this product is not medical equipment. Do not use displayed images for medical purposes such as examination or diagnosis

#### • Refine Enhancer

Corrects blurry image contours resulting from resizing, etc., to improve the image resolution.

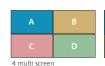
#### •MPEG Noise Reduction

Noise reduction suppresses the block noise and mosquito noise that are characteristic of digital video signals. This faithfully reproduces the inherent beauty of the image.



#### Multi Input Screen Capability with No Processor Required

Multi Input Screen Capability with No Processor Required The SQ1 Series can simultaneously display multiple images on a single screen. In addition to 4 multi screens, the SQ1H, and SQ1 Series can display 2 screens, such as PinP and PbyP. This is ideal for checking details in various applications, such as videoconferences, digital signage, and surveillance monitoring.







Brilliant, High-Quality over 1200 cd/m2 **Images for Bright Lobbies** 

The SQ1H Series provides highly visible signage even in open spaces with natural lighting. An ADS panel with a wide viewing angle is used, and it has an eye-catching effect even when people are moving.

\*TH-86SO1H, TH-75SO1H is 1500cd/m2





**Portrait Installation** Capability

When the Large size display is installed vertically, it can display a person in almost life-size dimensions. It is ideal for digital signage use because it faithfully reproduces the textures and colors of a model's clothing and accessories. It helps to maintain a high-quality brand image. Vertical installation also has no effect on the lifetime of the panel.



#### **Efficiency and Reliability** for Continuous 24-hour Operation

The use of highly durable panel materials and quality electronic components ensures dependable 24-hour operation seven days a week.

\* Display of moving images is recommended when panels are in use for long periods to prevent image retention. Note that image burn-in can be gradually rectified with the periodical display of moving images





All models are supported.

#### A Stylish and slim design Accentuates the Image

The stylish and slim design complies with the ADA standard (a depth of less than 4-inch (approx.100 mm) with brackets) in all important aspects. The narrow bezel displays higher-impact images, further enhancing the 4K picture quality. The slim profile isn't the least oppressive even when installed in a hanging configuration.

\* The availability of the TY-WK98PV1 varies depending on the country.



\* ADA stands for the "Americans with Disabilities Act." a United States law made to protect people with disabilities from discrimination

SO1 SQE2 EQ2

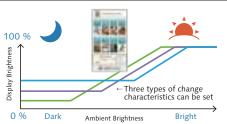
#### **Fanless Design**

Standard models robust fanless design prevents problems caused by the intake of dusty air. The displays can be safely installed and operated in high-traffic environments

#### Operate without wasting electricity with the Automatic Brightness Adjustment function

Automatically adjusts the brightness of the screen display according to the surrounding environment. The brightness changes linearly so there is no feeling of discomfort.

\*The images are graph are for illustration purposes only. It may be different from the actual brightness change.



#### **HDMI CEC Device Linking Supported**

HDMI-CEC compatible devices can be connected to the display by an HDMI cable, enabling the basic operations (such as power ON/OFF) of the compatible devices to be controlled by the display's remote control. Power ON/OFF of the display can also be switched using only the remote control (or main unit buttons) of the HDMI-CEC compatible devices.

\* The control of all devices cannot be guaranteed.



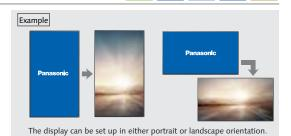
#### **Customizable Original Screen**

An original image created by your company or other desired picture can be displayed when the unit is turned on and when there is no input signal. The image data for the original screen can be transferred and stored in the display unit via a USB memory. This function allows a company logo mark, brand image, etc., to be displayed when there is no input signal.

- · Certain limitations apply to the format for original screen.
- \* The SQ1/SQE2/CQE2 Series is compatible with 3480 x 2160 and 1920 x 1080 resolution.

# SQ1 SQE2 EQ2

SQ1H SQ1 SQE2 EQ2 CQE2



### 4K Daisy Chain can be Constructed with Even Higher Resolution Multi-Screens SQ1H SQ1

The SQ1 Series is equipped with DisplayPort input/output terminals. Construct a multi-screen that can output 4K images by installing multiple units and connecting them in a daisy chain.



#### Failover and Failback Safeguards for Mission Critical Situations

These models are equipped with a variety of signal input terminals. If the main video and audio signals are interrupted, the system immediately switches to alternative signals. This makes it ideal for mission critical control rooms and surveillance centers. If the main signals are restored, the original image is displayed.

\* The usable combinations of main and backup signals For details, see the product website.












SQ1H SQ1 EQ2

#### Simple Signage Operation with No STB

The display can automatically start showing pictures when a USB memory containing data is inserted. The display unit can be used as digital signage without a set-top box or PC. And the content can be displayed smoothly without including the black screen display. What's more, the order of content playback and playback time can be programmed Content can also be rewritten and multiple displays can be operated via LAN.\*

- · If it is difficult to insert a USB memory due to installation conditions use a commercially available extension cable
- . Some files cannot be played back even if they are in the supported format. Regarding restrictions, see the operation manual.
- \* Multi Monitoring & Control Software (free) is required.



#### Playback by one unit





HUB

One of up to four display units becomes the parent unit, and the other units display images in sync with the parent unit. This enables the display of images in perfect sync when the panels are arranged next to each other.







SQ1H SQ1 EQ2





#### The playable application format, GUI and operation procedure for the SQE2/SQE1 Series' Media Playe function are different from those of other models

#### Play USB Content Instantly

Playing Full HD video, still images, and digital documents from USB storage devices couldn't be easier. Just insert a thumb drive into the USB port and start presenting without needing to connect a PC. The Memory Viewer app enables image\* (JPEG, BMP) and video\* (WMV, AVI, MOV, MP4, MPG) selection from handy thumbnail previews.

\* In some cases, files may not be viewable even if they are encoded in a supported format.

#### ■ Applicable format

Still Image	JPG, JPEG, JPE, BMP
Motion Image	AVI, MKV, ASF, MWV, GS, MGS, MP4, 3GP, MOV, FLV, F4V

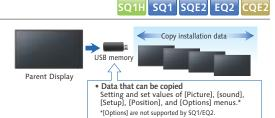
\* The SQE2 and CQE2 Series are not compatible with WMV, MTS and F4V.



#### **Cloning Function Speeds Up** Multiple Display Setup

When installing multiple displays, the Cloning function lets you use a USB memory (or LAN network) to copy the settings of a parent display to other units, thus greatly shortening the setup time.

- . [Date & Time], [Network Settings], [LAN Settings] and Display ID cannot be copied.
- . The Cloning function works only for displays with the



#### **USB Memory Network Settings**

Using a USB memory device, the network setting can be made for multiple displays. Individual IP addresses for each unit are automatically set.



Note: Setting images are simulated.

#### A Conference Room Audio Mode for Easier Listening

SQ1

This function makes voices easier to listen to in video conferences or when the video is displayed, for improved audio quality. A setting is also possible to improve sound muffling when the display is mounted on a wall. If the automatic sound volume adjustment function is used, information sharing is possible with the sound level at a comfortable level.

\* This function on the 98/86SQ1 Series is compatible with the Software Main Version 4.0000 or later. Please contact your sales representative with regard to details.

#### Make Your Signage Easy with Panasonic Application

SQ1H SQ1 EQ2



The SQ1H, SQ1 and EQ2 Series features a USB Media Player function that allows easy signage playback. Content Management Software is an application software for scheduling digital signage playback on a computer. It also allows power ON/OFF to be set.

For more information about Content Management Software Version 3.3.1, please visit:

https://panasonic.net/cns/prodisplays/download/software/

#### Play Content Automatically with Scheduling Function

Content Management Software for PC Version 3.3.1 (free) enables easy playlist creation with media support including combinations of still and video images. You can set up schedules for playing and closing your media playlist at predetermined dates and times



#### Convenient Playlist and Schedule Syncing

Playlists and schedules created with Content Management Software can be transferred to displays with USB memory, or via LAN. Synchronized playback on multiple displays is also supported.



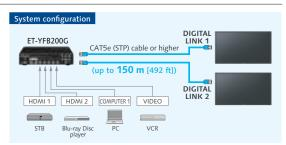




#### **DIGITAL LINK Function Enables Simple Installation** and Low System Costs

Using DIGITAL LINK makes it possible to transmit video, audio and control signals over a long distance (up to 150 m [492 ft]) with a single LAN cable\*. Easy cabling also reduces labor during setup. This provides transmission of high-quality images and sounds, as well as remote control.

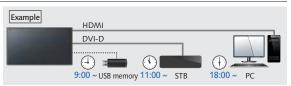
\* When connected with the [Long reach] mode, the maximum transmission distance is 150 m (492 ft). In this case, the unit can receive the signals of up to 1080/60p. A CAT5e (STP) cable or higher is required. This supports 4K video over distances of up to 50 m (164 ft) with a single LAN cable.



SQ1H SQ1

#### Timer-Programmable Switching of Device Connection

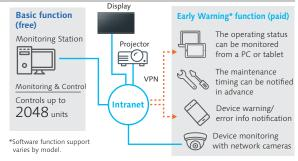
The timer function of the display unit can be used to change connected signal source devices at a desired time. This allows an easy change of displayed content according to the application or the progress of an event.



SQ1 SQE2 EQ2

#### Multi Monitoring & Control Software

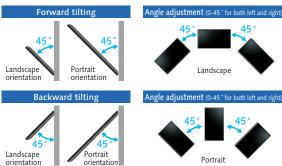
Compatible with Multi Monitoring & Control Software for addition of new functions, such as automatic searching for map displays and registered devices. Displays and peripheral equipment on the intranet can be controlled and their status can be monitored. Also error notification and error indication can be detected by an indication monitoring function (for a fee) for improved maintenance.



### **Choose the Installation to Match Your Application**

Panasonic displays are designed for use in either portrait or horizontal orientation with no effect on panel color and lifespan, further reducing TCO. A tilt installation up to 45 degrees forward or backward is also possible. The angle can be adjusted for easy viewing when installed in a high location.

\* The installable angle varies depending on the model. For details, see the specifications page for each model. For more information on the specifications page, please visit the download page. (https://panasonic.net/cns/prodisplays/download/spec\_manual/)



#### **Smooth Switching of Presenters**

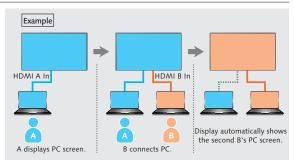
These displays automatically switches source signals when the input signal for the current content stops or when an input signal other than the signal of the current content is received. When presenters change during a meeting, the displayed image can be switched easily by simply changing the cable connection, thus eliminating the need to operate the remote control.

- \* The 2 switching inputs must be set in advance.
- \* This function may not operate correctly depending on the image playback device.
- \* Digital-digital switching is supported by the SQ
- ★ Input signal detection is possible for HDMI 1 and HDMI 2 only with the SQE2 and CQE2 Series.









#### Built-in Speakers for the Playback of Content with Sound

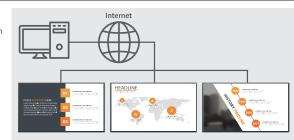
All models are supported

The display unit has built-in speakers so that it can playback content with sound without the connection of external speakers. This allows maximum use of a limited space for the installation of a large-screen display



#### **Supports LAN Content Connection**

The display can be controlled by LAN or RS-232C. You can configure the display into your existing control system, and can control several devices simultaneously. It also supports AMX or Crestron Connected™ LAN control.



SQ1H SQ1 SQE2 EQ2

## SQ1-IG Series

Interactive Multi-Touch displays with InGlass™ technology









Model no.	TH-86SQ1-IG	TH-75SQ1-IG	TH-65SQ1-IG	TH-55SQ1-IG
Panel Size	86-inch (2174,2 mm)	75-inch (1892,7 mm)	65-inch (1638,9 mm)	55-inch (1387,8 mm)
Panel type / Backlight	IPS / E	-LED	IPS / E-LE	D
Aspect ratio	16:	09	16:09	
Effective display area (W x H)	1895 × 1065 mm (74.6" x 41.9")	1649.6 × 927.9 mm (64.94" × 36.53")	1428 × 803 mm (56.2" × 31.6")	1209 × 680 mm (47.6" × 26.7")
Resolution (H x V)	3840 ×	2160	3840 × 21	60
Brightness (Typ)	500 cd/m2		500 cd/n	12
Contrast Ratio	1200:1		1100:1	
Response Time	8.0 ms (Typ	) (G to G)	8.0 ms (Typ) (	G to G)
Viewing Angle [(T/B)/(L/R)]	178°/178°		178°/178° (C	
Panel Surface Treatment	Anti-glare, anti-reflective with the		Anti-glare, anti-reflective with the le	
Detection Method	InGlass™ Touch Detection of	human finger, passive stylus	InGlass™ Touch Detection of hu	man finger, passive stylus
Touch Operation	Up to 20-poin	0 .1 ,	Up to 20-point m	0 1 7
Power supply	12-24V / 1		12-24V / 1A e	
OS	Win 7/8/10, Andro	d.Mac OS*1. Linux	Win 7/8/10, Android,/	Nac OS*1. Linux
HDMI In	TYPE A Connector x 2		TYPE A Connector x 2 (HI	
DisplayPort In	DisplayPort x 1 (HE	11	DisplayPort x 1 (HDCF	11 -
DisplayPort Out	DisplayPort x 1 (HE	11	DisplayPort x 1 (HDCF	11 - 1
DVI-D/Audio (L/R)	DVI-D 24-pin x 1/Stereo Mini Ja		DVI-D 24-pin x 1/Stereo Mini Jack	• • • • • • • • • • • • • • • • • • • •
PC In/Audio In (L/R)	Mini D-sub 15-pin x 1 (Female)/Stereo N		Mini D-sub 15-pin x 1 (Female)/Stereo Mini	
Serial	D-sub 9pin x 1, RS-		D-sub 9pin x 1, RS-23	
IR In/Out	Stereo Mini Jac		Stereo Mini Jack (	•
Audio Out	30 W (15 W + 1		30 W (15 W + 15 V	
LAN	RJ45 x 1, 10 BASE-T / 100 BASE-TX, Compatible with PJLink™		RJ45 x 1, 10 BASE-T / 100 BASE-T	
DIGITAL LINK	RJ45 x 1, 100 BASE-TX, Compatible		RJ45 x 1, 100 BASE-TX, Compatible wit	
Slot	Intel® SDM specification Corre	9	Intel® SDM specification Correspo	-
USB	USB Connector (TYPE-A) x 2, DC 5 V/		USB Connector (TYPE-A) x 2, DC 5 V/2 A	
Power Requirements	220-240 V A		220-240 V AC.	
Power consumption	max. 487 W	max. 392 W	max. 327 W	max. 307 W
Power off Condition	Approx.		Approx. 0.3	
Stand-by Condition	Approx.		Approx. 0.5	
Dimensions (W x H x D)	1966,5 x 1137,5 x 84,5 mm	1720 x 998,5 x 74,5 mm	1497,3 x 874,9 x 77,5 mm	1279,9 x 752,7 x 74,3 mm
Carton Size	2224 x 1427 x 373 mm	1832 x 1283 x 280 mm	1642 x 1037 x 248 mm	1404 x 879 x 203 mm
Weight	Approx. 92kg	Approx. 76kg	Approx. 51kg	Approx. 35,5kg
Gross Weight	Approx. 115kg	Approx. 91kg	Approx. 62kg	Approx. 44kg
Wall-hanging pitch	VESA Compliant 600 × 4	11 0	VESA Compliant 400 x 400	11 0
Protective Glass Thickness	3 m		3 mm	11111 (13.0 x 13.0 )
Bezel Depth	32 r		32 mm	
Built-in Speaker	20 W [10 V		20 W [10 W +	10 WI
Orientation	Landscape	-	Landscape / P	-
Tilting Angle*2		, Portrait setting: 0 - 20 degrees forward /backward	Landscape setting: 0 - 45 degrees forward/backward, P	
Operating Environment	1 0 0		1 0 0	0 0
Operating Environment	Temperature : 0°C to 40°C (32 °F to 10 Humidity : 20% to 80	% (No condensation)	Temperature : 0°C to 40°C (32 °F to 104 °I Humidity : 20% to 80% (	No condensation)
O	Altitude : 0 to 280	·	Altitude: 0 to 2800 m	
Operating Time*3	24 h		24 h/da	
Content Management Software	Ver. 3.0 or later		Ver. 3.0 or later (W	3.
Multi Monitoring & Control Software	Ver. 2.1 (Wi		Ver. 2.1 (Windo	· ·
Early Warning Software	ET-SWA100		ET-SWA100/10	
Auto Display Adjustment Upgrade Kit	TY-VI		TY-VUK1	0
Video Wall Manager	Ye		Yes	
Whiteboard Software*4	Downloadable for free - f	or Windows and Mac OS	Downloadable for free - for \	Vindows and Mac OS

<sup>\*1:</sup> Limited performance.

For the latest information about Panasonic Professional Displays, please visit:  ${\bf business.panasonic.co.uk/visual-system}$ 

<sup>\*2:</sup> When installing the display vertically, be sure that the power indicator comes to the right side.

Please contact your sales representative with regard to the tilt angle before installation.


\*3: In case running for a long time, the moving image is recommended to be displayed. If you display a still picture for an extended period, the image retention might remain on the screen. However, image retention can gradually disappear by displaying a moving images.


\*4: Downloadable for free. For more information, please visit Global website. https://panasonic.net/cns/prodisplays/download/software/whiteboard/

### SQE1-IG Series

Interactive multi-touch displays with InGlass™ technology









Model no.	TH-86SQE1-IG	TH-75SQE1-IG	TH-65SQE1-IG	TH-55SQE1-IG
Panel size	86-inch (2174.2 mm)	75-inch (1893,7 mm)	65-inch (1638.9 mm)	55-inch (1387.8 mm)
Panel type / Backlight	E-LED	D-LED	D-LED	D-LED
Aspect ratio	16		16	
Effective display area (W x H)	1895 × 1065,9 mm (74.6" × 41.96")	1649.6 × 927.9 mm (64.94" × 36.53")	1428,4 × 803,5 mm (56.23" × 31.63")	1209,6 × 680,4 mm (47.62" × 26.78")
Resolution (H x V)	3840 >	2160	3840 >	
Brightness (Typ)	500 c	d/m2	500 c	
Contrast Ratio	1100:1	1200:1	120	0:1
Response Time	8.0 ms (Ty	p) (G to G)	8.0 ms (Ty)	o) (G to G)
Viewing Angle [(T/B)/(L/R)]	178°/178		178°/178°	
Panel Surface Treatment	Anti-glare, anti-reflective with th		Anti-glare, anti-reflective with th	e level of haze approx. 5%(±3%)
Detection Method	InGlass™ Touch Detection of	human finger, passive stylus	InGlass™ Touch Detection of	human finger, passive stylus
Touch Operation	Up to 20-poir	3 1	Up to 20-poin	9 1, ,
Power Supply	12-24V / 1		12-24V / 1	
os	Win 7/8/10, Andro	id.Mac OS*1. Linux	Win 7/8/10, Andro	id.Mac OS*1. Linux
HDMI In	HDMI Type A		HDMI Type A	
DisplayPort In	Display		Display	
DisplayPort Out	Display		Display	
PC In	Mini D-sub	15-pin x 1	Mini D-sub	
Serial	D-sub 9pin x 1, RS	-232C Compatible	D-sub 9pin x 1, RS	-232C Compatible
IR In	Stereo Mini		Stereo Mini j	
Audio In	Pin Jack (L/R) x2		Pin Jack	
Audio Out	Stereo Mini jack (A	W3) x 1. SPDIF x 1	Stereo Mini jack (/	Λ3) x 1. SPDIF x 1
USB	USB Connector Type-A x 2, Ty		USB Connector Type-A x 2, Ty	
Slot	x1 (Intel® SDM specification, Correspondi		x1 (Intel® SDM specification, Correspondi	
LAN	RJ45		RJ45	
Power Requirements	110-127 V AC, 50/60 Hz,		110-127 V AC, 50/60 Hz,	
Power Consumption	max. 371 W (319 W)*2	max. 341 W (287 W)*2	max. 288 W (236 W)*2	max. 204 W (150 W)*2
Power off Condition	0		0,	
Stand-by Condition	Approx		Approx	
Wifi	Dongle	Built-in	Buil	
Dimensions (W x H x D)	1.966,5 x 1137,5 x 72,7 [88,6]*3 mm	1.721,8 x 1006,4 x 81,9 [104,8]*3 mm	1.495,3 x 878 x 87 [109,2]*3 mm	1.278,9 x 751,7 x 87,6 [112,4]*3 mm
Carton Size	2.163 x 1.405 x 380 mm	1.948 x 1.170 x 210 mm	1.607 x 980 x 177 mm	1.369 x 874 x 165 mm
Weight	95,9 kg	63,4 kg	46,8 kg	29,7 kg
Gross Weight	118 kg	78 kg	57 kg	36,5 kg
Wall-hanging pitch	VESA Compliant 600 × 40		VESA Compliant 400 x 400 mm (15.8" x 15.8"), M6	VESA Compliant 400 x 200 mm (15.8" x 7.9"), M6
Protective Glass Thickness	3 n		3 n	
Bezel Width	33 mm	37.7 mm	37 mm	33 mm
Built-in Speaker	24 W [12 V	W + 12 W1	16 W I8	V + 8 W1
Orientation	Landscape	/ Portrait	Landscape	/ Portrait
Filting Angle*4	Landscape setting: 0 - 20 degrees forward	d, Portrait setting: 0 - 20 degrees forward	Landscape setting: 0 - 20 degrees forward	I, Portrait setting: 0 - 20 degrees forward
Operating Environment	Temperature: 0° to 40°C (32 °F to 104 °F)		Temperature: 0° to 40°C (32 °F to 104 °F)	
	for up to 0-1400 m (4593 ft) altidute. Te		for up to 0-1400 m (4593 ft) altidute. Te	
	Altitude 1400-2800 r	·	Altitude 1400-2800 r	•
Operating Time*5	24 h		24 h	
Multi Monitoring & Control Software	YI	-	YE	
Early Warning Software	ET-SWA1	00 Series	ET-SWA1	00 Series
Whiteboard Software*6	Downloadable for		Downloadable for t	


<sup>\*1:</sup> Limited performance.
\*2: When the slot is not in use.
\*3: Dimensions including SDM-Slot.
\*3: Dimensions including SDM-Slot.
\*4: When installing the display vertically, be sure that the power indicator comes to the right side.
Please contact your sales representative with regard to the tilt angle before installation.
\*5: In case running for a long time, the moving image is recommended to be displayed.If you display a still picture for an extended period, the image retention might remain on the screen. However, image retention can gradually disappear by displaying a moving images.
\*6: Downloadable for free. For more information, please visit Global website. https://panasonic.net/cns/prodisplays/download/software/whiteboard/

### SQE1-IR Series

Interactive multi-touch displays with Infrared technology

86"







Model no.	TH-86SQE1-IR	TH-75SQE1-IR	TH-65SQE1-IR	TH-55SOE1-IR
Panel size	86-inch (2174,2 mm)	75-inch (1893.7 mm)		55-inch (1387.8 mm)
Panel type / Backlight	E-LED	D-LED	D-LED	D-LED
Aspect ratio	16		16:9	
Effective display area (W x H)	1895 × 1065,9 mm (74.6" × 41.96")	1649,6 × 927,9 mm (64.94" × 36.53")	1428,4 × 803,5 mm (56.23" × 31.63") 1209,6 ×	680,4 mm (47.62" × 26.78")
Resolution (H x V)	3840 >		3840 × 2160	, , , , , , , , , , , , , , , , , , , ,
Brightness (Typ)	500 c		500 cd/m2	
Contrast Ratio	1100:1	1200:1	1200:1	
Response Time	8.0 ms (Ty	o) (G to G)	8.0 ms (Typ) (G to G)	
Viewing Angle [(T/B)/(L/R)]	178°/178	° (CR>10)	178°/178° (CR>10)	
Panel Surface Treatment	Anti-glare acid etched	glass with 3.5% haze	Anti-glare acid etched glass with 3.5% haze	
Detection Method	Infrared Blocking I	Detection Method	Infrared Blocking Detection Method	
Touch Operation	Up to 20-poir	t multi-touch	Up to 20-point multi-touch	
Power Supply	USB 5V	′ 300mA	USB 5V / 300mA	
os	Win 7/8/10, A	android, Linux	Win 7/8/10, Android, Linux	
HDMI In	HDMI Type A		HDMI Type A Connector x 4	
DisplayPort In	Display	Port x 1	DisplayPort x 1	
DisplayPort Out	Display		DisplayPort x 1	
PC In	Mini D-sub	15-pin x 1	Mini D-sub 15-pin x 1	
Serial	D-sub 9pin x 1, RS	-232C Compatible	D-sub 9pin x 1, RS-232C Compatible	
IR In	Stereo Mini		Stereo Mini jack (M3) x 1	
Audio In	Pin Jack		Pin Jack (L/R) x2	
Audio Out	Stereo Mini jack (/	W3) x 1, SPDIF x 1	Stereo Mini jack (M3) x 1, SPDIF x 1	
USB	USB Connector Type-A x 2, Ty		USB Connector Type-A x 2, Type-C x 1 (Internal) Type-	A x 1
Slot	x1 (Intel® SDM specification, Correspondi		x1 (Intel® SDM specification, Corresponding size SDM-S / SDM-L, 1	
LAN	RJ45		RJ45 x 1	
Power Requirements	110-127 V AC, 50/60 Hz,	220-240 V AC, 50/60 Hz	110-127 V AC, 50/60 Hz, 220-240 V AC, 50/60 Hz	
Power Consumption	max. 366 W (314 W)*1	max. 336 W (282 W)*1	max. 283 W (231 W)*1 m	ax. 199 W (145 W)*1
Power off Condition	0	W	ow	
Stand-by Condition	Approx	. 0.5 W	Approx. 0.5 W	
Wifi	Dongle type	Built-in	Built-in	
Dimensions (W x H x D)	1.962 x 1136 x 64,1 [97,6]*2 mm	1.716 x 1002 x 90,8 [113,7]*2 mm	1.495 x 876,4 x 96,9 [112,6]*2 mm 1.278,3 >	x 750,4 x 97,5 [119,7]*2 mm
Carton Size	2.163 x 1.405 x 380 mm	1.948 x1.170 x 210 mm	1.607 x 980 x 177 mm 1.	369 x 874 x 165 mm
Weight	97,9 kg	65,4 kg	47,8 kg	30,2 kg
Gross Weight	120 kg	80 kg	58 kg	37 kg
Wall-hanging pitch	VESA Compliant 600 × 40	0 mm (23.6" × 15.8"), M8	VESA Compliant 400 x 400 mm (15.8" x 15.8"), M6 VESA Complian	t 400 x 200 mm (15.8" x 7.9"), M6
Protective Glass Thickness	3 n	nm	3 mm	
Bezel Width	40 mm	40 mm	40 mm	34 mm
Built-in Speaker	24 W [12 V	W + 12 W]	16 W [8 W + 8 W]	
Orientation	Landscape	/ Portrait	Landscape / Portrait	
Tilting Angle*4	Landscape setting: 0 - 20 degrees forward	d, Portrait setting: 0 - 20 degrees forward	Landscape setting: 0 - 20 degrees forward, Portrait setting: 0 - 20 degr	degrees forward
Operating Environment	Temperature: 0° to 40°C (32 °F to 104 °F)	/ Humidity: 20-80% (Non condensation) /	Temperature: 0° to 40°C (32 °F to 104 °F) / Humidity: 20-80% (Noi	1 condensation) /
	for up to 0-1400 m (4593 ft) altidute. Te	mperature 0 °C to 35 °C (32 °F to 95 °F)	for up to 0-1400 m (4593 ft) altidute. Temperature 0 °C to 35 °C	(32 °F to 95 °F)
	Altitude 1400-2800 r		Altitude 1400-2800 m (4593 ft to 7874 ft)	
Operating Time*5	24 h	•	24 h/day	
Multi Monitoring & Control Software	YI		YES	
Early Warning Software	ET-SWA1	00 Series	ET-SWA100 Series	
Whiteboard Software*3	Downloadable for		Downloadable for free – for Windows	

<sup>\*1:</sup> When the slot is not in use.
\*2: Dimensions including SDM-Slot.
\*3: When installing the display vertically, be sure that the power indicator comes to the right side.
Please contact your sales representative with regard to the tilt angle before installation.
\*4: In case running for a long time, the moving image is recommended to be displayed.
If you display a still picture for an extended period, the image retention might remain on the screen.
However, image retention can gradually disappear by displaying a moving images.
\*5: Downloadable for free. For more information, please visit Global website. https://panasonic.net/cns/prodisplays/download/software/whiteboard/

# CQE1-IR Series

Interactive multi-touch displays with Infrared technology









Model no.	TH-86CQE1-IR	TH-75CQE1-IR	TH-65CQE1-IR	TH-55CQE1-IR							
Panel size	86-inch (2174,2 mm)	75-inch (1893,7 mm)	65-inch (1638,9 mm)	55-inch (1387,8 mm)							
Panel type	E-LED	D-LED	D-LED	D-LED							
Aspect ratio	10	5:9	16:9	)							
Effective display area (W x H)	1895 × 1065,9 mm (74.6" × 41.96")	1649,6 × 927,9 mm (64.94" × 36.53")	1428,4 × 803,5 mm (56.23" × 31.63")	1209,6 × 680,4 mm (47.62" × 26.78")							
Resolution (H x V)	3840	× 2160	3840 × 2160								
Brightness (Typ)	400	cd/m2	400 cd/	/m2							
Contrast Ratio	12	00:1	1200:1	1300:1							
Response Time	8.0 ms (Ty	p) (G to G)	8.0 ms (Typ)	(G to G)							
Viewing Angle (Horizontal/Vertical)	178°/178	° (CR>10)	178°/178° (	(CR>10)							
Panel Surface Treatment	Anti-glare acid etche	d glass with 3.5% haze	Anti-glare acid etched g	glass with 3.5% haze							
Detection Method	Infrared Blocking	Detection Method	Infrared Blocking De	etection Method							
Touch Operation	Up to 20-poi	nt multi-touch	Up to 20-point	multi-touch							
Power Supply	USB 5V	/ 300mA	USB 5V / 3	300mA							
OS	Win 7/8/10,	Android, Linux	Win 7/8/10, An	droid, Linux							
HDMI In	HDMI Type A	Connector × 4	HDMI Type A Co	onnector × 4							
PC In	Mini D-sub 15-	pin × 1 (Female)	Mini D-sub 15-pii	n × 1 (Female)							
Serial	D-sub 9pin × 1 (Female	) , RS-232C Compatible	D-sub 9pin × 1 (Female) ,	RS-232C Compatible							
IR In	Stereo Mini	jack (M3) × 1	Stereo Mini jao	ck (M3) × 1							
Audio In	Pin Jack	(L/R) × 2	Pin Jack (L	Pin Jack (L/R) × 2							
Audio out	Stereo Mini jack (	M3) × 1, SPDIF × 1		Stereo Mini jack (M3) × 1, SPDIF × 1							
USB	USB Connector Type-A × 2, Ty	rpe-C × 1, (Internal) Type-A × 1	USB Connector Type-A × 2, Type	e-C × 1, (Internal) Type-A × 1							
LAN		5×1		RJ45 x 1							
Power Requirements	110-127 V AC, 50/60 Hz	220-240 V AC, 50/60 Hz	110-127 V AC, 50/60 Hz, 2	110-127 V AC, 50/60 Hz, 220-240 V AC, 50/60 Hz							
Power Consumption	max. 366 W	max. 309 W	max. 226 W	max. 137 W							
Power off Condition	0	W	0 W	1							
Stand-by Condition	Approx	. 0.5 W	Approx. C	0.5 W							
Wifi	Dongle	Built-in	Built-								
Dimensions (W x H x D)	1.962 x 1.136 x 64,1 mm	1.716 x 1.002 x 90,8 mm	1.495 x 876,4 x 96,9 mm	1.278,3 x 750,4 x 97,5 mm							
Carton Size	2.163 x 1.405 x 380 mm	1.948 x 1.170 x 210 mm	1.607 x 980 x 177 mm	1.369 x 874 x 165 mm							
Weight	96,7 kg	64,8 kg	47,2 kg	29,2 kg							
Gross Weight	119 kg	79 kg	58 kg	35 kg							
Wall-hanging pitch		00 mm (23.6" × 15.8"), M8	VESA Compliant 400 × 400 mm (15.8" × 15.8"), M6	VESA Compliant 400 × 200 mm (15.8" × 7.9"), M6							
Protective Glass Thickness		mm	3 mr								
Bezel Width	40 mm	40 mm	40 mm	 34 mm							
Built-in Speaker	24 W [12	W + 12 W]	16 W [8 W	+ 8 W1							
Orientation		scape	Landsca								
Tilting Angle*1		0-20 degrees forward	Landscape setting: 0-2	· ·							
Operating Environment		/ Humidity: 20-80% (Non condensation) /	Temperature: 0° to 40°C (32 °F to 104 °F) /								
operating Environment		emperature 0 °C to 35 °C (32 °F to 95 °F)		for up to 0-1400 m (4593 ft) altidute. Temperature 0 °C to 35 °C (32 °F to 95 °F)							
		m (4593 ft to 7874 ft)	Altitude 1400-2800 m								
Operating Time*2		/day	16 h/d								
Multi Monitoring & Control Software		ES	YES	,							
Early Warning Software		100 Series	ET-SWA100								
Whiteboard Software*3	Downloadable for		Downloadable for fre								

<sup>\*1:</sup> Please contact your sales representative with regard to the tilt angle before installation.
\*2: In case running for a long time, the moving image is recommended to be displayed.

If you display a still picture for an extended period, the image retention might remain on the screen. However, image retention can gradually disappear by displaying a moving images.
\*3: Downloadable for free. For more information, please visit Global website.https://panasonic.net/cns/prodisplays/download/software/whiteboard/

# **EQ2-PCAP Series**

Interactive Multi-Touch displays with Capacitive Touch technology

Available from February





Model no.	TH-86EQ2-PCAP	TH-75EQ2-PCAP	TH-65EQ2-PCAP
Panel Size	86-inch (2174,2 mm)	75-inch (1892,7 mm)	64.5-inch (1638.9 mm)
Panel type / Backlight	D-I		D-LED
Aspect ratio	16		16:09
Effective display area (W x H)	1895.0 x 1065.9 mm (74.60" x 41.96")	1649.6 x 927.9 mm (64.94" x 36.53")	1428.4 x 803.5 mm (56.23" x 31.63")
Resolution (H x V)	3840		3840 x 2160
Brightness (Typ)	500 c		500 cd/m2
Contrast Ratio	120		1200:1
Response Time	8.0 ms		8.0 ms (G to G)
Viewing Angle [(T/B)/(L/R)]	178°/178		178°/178° (CR≥10)
Panel Surface Treatment	Anti-		Anti-glare
Detection Method	Projected Capacitive T	echnology Multitouch	Projected Capacitive Technology Multitouch
Input Method	Finger and G		Finger and Gloved Finger
Glass Standard	U U	Glare	Anti-Glare
Number of Simultaneous Touches	Up to 10-poir	it multi-touch	Up to 10-point multi-touch
Controller	Printed circuit board w	th mini USB connector	Printed circuit board with mini USB connector
OS with Single Touch	Mac OS X Yosemite (multitoucl		Mac OS X Yosemite (multitouch support through TUIO bridge)
OS with Multitouch	Win 7/8/10, Android, Windows 10, 8, 7, L		Win 7/8/10, Android, Windows 10, 8, 7, Ubuntu 12.04, Linux, Android, Chrome OS
HDMIN	HDMI Type A		HDMI Type A Connector x 3
PC IN	Mini D-Sub 15-		Mini D-Sub 15-pin (DDC2B) x 1
SERIAL IN	D-sub 9pin x 1, RS		D-sub 9pin x 1, RS-232C Compatible
IR IN / OUT	Stereo Mini Jack (		Stereo Mini Jack (Ф3.5 mm) x 1 / x 1
AUDIO IN	Stereo Mini Jack (Ф3.5 mm) x 1(Shared video inpu	it except USB and MEMORY VIEWER) 0.5 V [rms]	Stereo Mini Jack (Φ3.5 mm) x 1(Shared video input except USB and MEMORY VIEWER) 0.5 V [rms]
AUDIO OUT	Stereo Mini Jack (Ф3.5 mm) x 1 Variable (- ∞ - 0		Stereo Mini Jack (Φ3.5 mm) x 1 Variable (- ∞ - 0 dB) (1 kHz 0 dB Input, 10 kΩ Load) 0.5 V [rms]
≥ LAN	RJ45 x 1 compatible with PJLink		RJ45 x 1 compatible with PJLinkTM, RJ45 10BASE-T/100BASE-TX
USB	USB Type A Connector x 1 (DC 9 USB Type A Connector x 1 (DC	V / 1 A, USB 3.0 is supported),	USB Type A Connector x 1 (DC 5 V / 1 A, USB 3.0 is supported), USB Type A Connector x 1 (DC 5 V / 2 A, USB 2.0 is supported) USB Type C Connector x 1 (Max 60 W Power Delivery compatible, USB2.0 is supported, DP Alt Mode compatible)
Function slot	Intel® SDM specification, Corresponding size SDM-S	/ SDM-L, Supply power 3.3 V / 1.1 A, 12 V / 5.5 A	Intel® SDM specification, Corresponding size SDM-S / SDM-L, Supply power 3.3 V / 1.1 A, 12 V / 5.5 A
Built-in Speaker	20 W [10		20 W [10 W+10 W]
Power Requirements	AC 110 - 240 \	′ 50 Hz / 60 Hz	AC 110 - 240 V 50 Hz / 60 Hz
Power consumption	580 W	385 W	340 W
On Mode Average Power Consumption	480 W	270 W	226 W
Power off Condition	Approx	. 0.3 W	Approx. 0.3 W
Stand-by Condition	Approx	. 0.5 W	Approx. 0.5 W
Apparent Power	591 VA	394 VA	357 VA
Dimensions (W x H x D)	TBD	TBD	1521,5 x 896,4 x 63*2 mm
₹ Weight	91,2	60,3	44,7
Bezel Color	Bla	ck	Black
Z Carton Dimensions (W x H x D)	2130 x 1321 x 248 mm (83.86" x 52.01" x 9.77")	1870 x 1143 x 280 mm (73.63" x 45.00" x 11.03")	1616 x 998 x 187 mm (63.63" x 39.30" x 7.37")
Gross Weight	111,5	74	55
Cabinet Material	Bezel: Aluminum Me	tal Ring / Back: Metal	Bezel: Aluminum Metal Ring / Back: Metal
Pitch for Wall-Hanging	VESA Compliant 600 x 400 mm (Installed by: M8 screws / Screw hole depth 20 mm)	VESA Compliant 600 x 400 mm (Installed by: M8 screws / Screw hole depth 20 mm)	VESA Compliant 400 x 400 mm (Installed by: M8 screws / Screw hole depth 20 mm)
Orientation	Landscape	/ Portrait	Landscape / Portrait
Tilting Angle*1	Landscape : 0 - 20 degr		Landscape : 0 - 20 degrees forward / backward Portrait : 0 - 20 degrees forward / backward
Operating Environment	Temperature : 0°C to Humidity : 20% to 80		Temperature : 0°C to 40°C*1 : 0°C to 35°C*2 Humidity : 20% to 80% (No condensation)

<sup>\*1:</sup> When installing the display vertically, be sure that the power indicator comes to the right side. Please contact your sales representative with regard to the tilt angle before installation.
\*2 Including depth of touch controller box

# **EQ2-PCAP** Series

Interactive Multi-Touch displays with Capacitive Touch technology

Available from February







_				
	Model no.	TH-55EQ2-PCAP	TH-50EQ2-PCAP	TH-43EQ2-PCAP
	Panel Size	54.6-inch (1387.8 mm)	49.5-inch (1257.3 mm)	42.5-inch (1079.8 mm)
	Panel type / Backlight	D-L	ED	D-LED
PANEL	Aspect ratio	16:	09	16:09
Į₹	Effective display area (W x H)	1209.6 x 680.4 mm (47.62" x 26.78")	1095.8 x 616.4 mm (43.14" x 24.26")	941.1 x 529.4 mm (37.05" x 20.84")
	Resolution (H x V)	3840 >	2160	3840 x 2160
Í	Brightness (Typ)	500 c	d/m2	500 cd/m2
DISPLAY	Contrast Ratio	1200:1	5000:1	1200:1
1 2	Response Time	8.0 ms (G to G)	9.5 ms (G to G)	8.0 ms (G to G)
	Viewing Angle [(T/B)/(L/R)]	178°/178'	° (CR≥10)	178°/178° (CR≥10)
	Panel Surface Treatment	Anti-	glare	Anti-glare
	Detection Method	Projected Capacitive T	echnology Multitouch	Projected Capacitive Technology Multitouch
	Input Method	Finger and G	loved Finger	Finger and Gloved Finger
H	Glass Standard	Anti-	Glare	Anti-Glare
000	Number of Simultaneous Touches	Up to 10-poir	t multi-touch	Up to 10-point multi-touch
2	Controller	Printed circuit board wi	th mini USB connector	Printed circuit board with mini USB connector
Ė	OS with Single Touch	Mac OS X Yosemite (multitouch	support through TUIO bridge)	Mac OS X Yosemite (multitouch support through TUIO bridge)
	OS with Multitouch	Win 7/8/10, Android, Windows 10, 8, 7, L	Jbuntu 12.04, Linux, Android, Chrome OS	Win 7/8/10, Android, Windows 10, 8, 7, Ubuntu 12.04, Linux, Android, Chrome OS
	HDMI IN	HDMI Type A	Connector x 3	HDMI Type A Connector x 3
	PC IN	Mini D-Sub 15-	pin (DDC2B) x 1	Mini D-Sub 15-pin (DDC2B) x 1
	SERIAL IN	D-sub 9pin x 1, RS	-232C Compatible	D-sub 9pin x 1, RS-232C Compatible
9	IR IN / OUT	Stereo Mini Jack (G	D3.5 mm) x 1 / x 1	Stereo Mini Jack (Φ3.5 mm) x 1 / x 1
Ž	AUDIO IN	Stereo Mini Jack (Ф3.5 mm) x 1(Shared video inpu	it except USB and MEMORY VIEWER) 0.5 V [rms]	Stereo Mini Jack (Ф3.5 mm) x 1(Shared video input except USB and MEMORY VIEWER) 0.5 V [rms]
3	AUDIO OUT	Stereo Mini Jack (Ф3.5 mm) x 1 Variable (- ∞ - 0	) dB) (1 kHz 0 dB Input,10 kΩ Load) 0.5 V [rms]	Stereo Mini Jack ( $\phi$ 3.5 mm) x 1 Variable (- $\infty$ - 0 dB) (1 kHz 0 dB Input, 10 k $\Omega$ Load) 0.5 V [rms]
TERMINAL	LAN	RJ45 x 1 compatible with PJLinkT	M, RJ45 10BASE-T/100BASE-TX	RJ45 x 1 compatible with PJLinkTM, RJ45 10BASE-T/100BASE-TX
Ë	USB	USB Type A Connector x 1 (DC 5 USB Type A Connector x 1 (DC 9 USB Type C Connector x 1 (Max 60 W Power Delivery co	5 V / 2 A, USB 2.0 is supported)	USB Type A Connector x 1 (DC 5 V / 1 A, USB 3.0 is supported), USB Type A Connector x 1 (DC 5 V / 2 A, USB 2.0 is supported) USB Type C Connector x 1 (Max 60 W Power Delivery compatible, USB2.0 is supported, DP Alt Mode compatible)
	Function slot	Intel® SDM specification, Corresponding size SDM-S	/ SDM-L, Supply power 3.3 V / 1.1 A, 12 V / 5.5 A	Intel® SDM specification, Corresponding size SDM-S / SDM-L, Supply power 3.3 V / 1.1 A, 12 V / 5.5 A
	Built-in Speaker	20 W [10	W+10 W]	20 W [10 W+10 W]
	Power Requirements	AC 110 - 240 V	′ 50 Hz / 60 Hz	AC 110 - 240 V 50 Hz / 60 Hz
	Power consumption	280 W	255 W	225 W
	On Mode Average Power Consumption	173 W	146 W	116 W
	Power off Condition	Approx	. 0.3 W	Approx. 0.3 W
	Stand-by Condition	Approx.	. 0.5 W	Approx. 0.5 W
	Apparent Power	292 VA	268 VA	236 VA
	Dimensions (W x H x D)	1273 x 743 x 62*2 mm	TBD	989,4 x 586,5 x 62*² mm
4	Weight	28,5	24,5	18,3
~	Bezel Color	Bla	ck	Black
Ž	Carton Dimensions (W x H x D)	1350 x 860 x 160 mm (53.15" x 33.86" x 6.30")	1230 x 800 x 142 mm (48.43" x 31.50" x 5.60")	1070 x 673 x 141 mm (42.13" x 26.50" x 5.56")
GENERAL	Gross Weight	35,5	30	22,6
Ĭ	Cabinet Material	Bezel: Aluminum Met	al Ring / Back: Plastic	Bezel: Aluminum Metal Ring / Back: Plastic
	Pitch for Wall-Hanging	VESA Compliant 400 x 400 mm (Installed by: M6 screws / Screw hole depth 18 mm)	VESA Compliant 400 x 400 mm (Installed by: M6 screws / Screw hole depth 20 mm)	VESA Compliant 200 x 200 mm (Installed by: M6 screws / Screw hole depth 16 mm)
	Orientation	Landscape	/ Portrait	Landscape / Portrait
	Tilting Angle*1	Landscape : 0 - 20 degre Portrait : 0 - 20 degree		Landscape : 0 - 20 degrees forward / backward Portrait : 0 - 20 degrees forward / backward
	Operating Environment	Temperature : 0°C to 4 Humidity : 20% to 80		Temperature : 0°C to 40°C*1 : 0°C to 35°C*2 Humidity : 20% to 80% (No condensation)

<sup>\*1:</sup> When installing the display vertically, be sure that the power indicator comes to the right side. Please contact your sales representative with regard to the tilt angle before installation.
\*2 Including depth of touch controller box

### **Engaging Interactive Multi-Touch Displays** for high efficient Team work and Digital signage

#### Slim and stylish design with high precision intuitive touch for collaboration & teamworks

- Wide range of sizes, from 55" to 86", to meet any space requirements.
- Multi-touch screen integrated infrared touch frame with 20 simultaneous touchpoints increases usability and participant involvement.
- Flexible installation (landscape, portrait or back-tilt 20°)
- 4k ultra HD resolution delivering the highest detail and image quality.



#### **Cost-effective collaboration**

- · As with all the Panasonic interactive range, the SQE1/CQE1-IR and SQ1/SQE1-IG displays can be used with the Panasonic Whiteboard Software for Windows or Mac, including a whiteboard mode, PowerPointR presentation mode - as well as Video and Screen Capture functions.
- These multi-touch displays includes a wide range of flexible functions and extended connectivity from the main SO1/SOE2/COE2 series.



#### **Built for practicality**

- Created with safety and ease of use in mind, the touch screens are perfect for use in schools and other education spaces.
- The screens with IG technology are built with protection tempered anti-glare glass with only 3mm thickness.
- The larger size (75", 86") come with a handy carrying handle to ensure efficient and safe mobility.



### **SQ1-IG Series**

Premium interactive multi-touch display - ideal for executive-level meeting rooms, collaborative spaces or interactive applications.

#### Ideal for:

- Meeting Rooms
- Huddle Rooms
- Showrooms
- Museums
- Exhibitions
- Higher Education
- Control rooms
- Broadcast studios
- Retail
- Signage

#### **Kev Features:**

- Featuring InGlass™ reliable and stable touch technology. Gives best touch accuracy with 4K resolution.
- Up to 20/40 simultaneous touches and drags for superior touch performance and highest efficient collaboration among multi users
- Best writing experience : anti-glare surface and paper-like drawing feeling
- Differentiates pen, finger and fist. Palm rejection feature
- Sleek design with flat glass surface and narrow bezel
- Benefits from all the premium features of the SQ1 display range, 4K resolution, 500 cd/m<sup>2</sup>, 24/7 operation, in large formats 86", 75", 65", 55"
- High expandability with ultra-slim Intel® SDM (Intel® Smart Display Module) slot, DisplayPort connection for daisy-chain signage, multiple screen function (quad, PinP, PbyP) and 4K DIGITAL LINK to create integrated smart collaboration and signage solutions

#### **Basic Specifications**























### **SQE1-IG Series**

Premium interactive multi-touch display - ideal for executive-level meeting rooms, collaborative spaces or interactive applications.

#### Ideal for:

- Meeting Rooms
- Huddle Rooms
- Showrooms
- Museums
- Exhibitions
- Higher Education
- Control rooms
- Broadcast studios
- Retail
- Signage

#### **Key Features:**

- Featuring InGlass™ reliable and stable touch technology. Gives best touch accuracy with 4K resolution
- Up to 20/40 simultaneous touches and drags for superior touch performance and highest efficient collaboration among multi users
- Best writing experience : anti-glare surface and paper-like drawing feeling
- Differentiates pen, finger and fist. Palm rejection feature
- Sleek design with flat glass surface and narrow border
- Benefits from all the premium features of the SQE1 display range, 4K resolution, 500 cd/m<sup>2</sup>, 24/7 operation, in large formats 86", 75", 65", 55"
- Slot with Intel® SDM (Smart Display Module) specifications. Equipped with 4 HDMI, USB Type-A and C, DP(In/Out) input terminals, supports HDMI CEC

#### **Basic Specifications**



















### **SQE1-IR Series**

4K multi-touch display with infrared technology and high flexibility to enhance collaboration

#### Ideal for:

- · Classrooms and seminar rooms
- Huddle rooms
- Offices
- Lecture theatres
- Presentation rooms · Control rooms.

#### **Key Features:**

- Slim and stylish design multi-touch screens 55" to 86", 500 cd/m<sup>2</sup>, 24/7 operation
- Precise writing experience and up to 20 simultaneous touch points to
- 4K resolution, fast response and precise touch for the highest detail and quality of images, drawings or data. Non-4K sources are also beautifully compensated
- Bright and efficient high-visibility 4K panel
- Built-in USB Media Player playing 4K content eliminates the need for external devices and allows updates to USB memory devices via LAN
- Slot with Intel® SDM (Smart Display Module) specifications. Equipped with 4 HDMI, USB Type-A and C, DP(In/Out) input terminals, supports HDMI CEC
- Flexible and light installation either in Portrait, landscape and tilt (landscape forward 20 degree) orientation

#### **Basic Specifications**















### **CQE1-IR Series**

4K entry professional multi-touch display with infrared touch technology for high user engagement

#### Ideal for:

- Classrooms and seminar rooms
- Huddle rooms
- Offices
- · Lecture theatres
- Presentation rooms
- Control rooms.

- Slim and stylish design with wide range of sizes, from 55" to 86", to meet any space
- Infrared technology up to 20 simultaneous touch points to ensure an ease of use and to enhance interaction and collaboration
- 4K resolution for the highest detail and quality of images, drawings and data. Non-4K sources are also beautifully compensated
- Built-in USB Media Player playing 4K content eliminates the need for external devices and allows updates to USB memory devices via LAN
- Extensive connectivity

#### **Basic Specifications**













### VF/LFV Series







Model no.	TH-55VF2H	TH-55VF2	TH-55LFV9
Screen size (Diagonal)/Aspect Ratio	55-inch (1387 mm)/16:9	55-inch (1387 mm)/16:9	55-inch (1387.8 mm)
Panel Type	IPS/Direct LED	IPS/Direct LED	IPS/Direct LED
Effective Display Area (W x H) Resolution (H x V)	1209.6 x 680.3 mm (47.6" x 26.7")	1209.6 x 680.3 mm (47.6" x 26.7")	1209.6 x 680.4 mm (47.62" x 26.78")
Resolution (H x V)	1920 x 1080	1920 x 1080	1920 x 1080
Brightness (Typ.)	700 cd/m²	500 cd/m²	500 cd/m²
Contrast Ratio	1100:1	1100:1	1200:1
Dynamic Contrast Ratio	500000:1	500000:1	500000:1
Response Time	9.0 ms (G to G)	9.0 ms (G to G)	9.0 ms (G to G)
Viewing Angle (Horizontal/Vertical)	178° / 178° (CR≥10)	178° / 178° (CR≥10)	178° / 178° (CR≥10)
Panel Surface Treatment	Advanced Anti-Glare (Haze 28 %)	Advanced Anti-Glare (Haze 28 %)	Anti-Glare (Haze 28 %)
HDMI In	HDMI Type A	1 1	HDMI Type A Connector x 2
VIDEO In	HD/MI Type A	Connector x 1	BNC x 1 (Shared with Component In)
Audio In (L/R)	-	-	
	-	-	Stereo Mini Jack x 1 (Shared with Component In)
Component/RGB In		_	BNC x 1 set (Shared with VIDEO In)
Audio In (L/R)		-	Stereo Mini Jack x 1 (Shared with Video In)
DisplayPort In	DisplayPort x 1 (DP1	.1a Dual Mode Only)	DisplayPort x 1 (DP1.1a / DP1.2)
DisplayPort Out	-	-	DisplayPort x 1
DVI-D In	DVI-D 24-pir		DVI-D 24-pin x 1 (Female)
Audio In (L/R)	Stereo Mini Jack (M3)	x 1 (Shared with PC In)	Pin Jack (L+R) x 1 set (Shared with PC In)
DVI-D Out	-	-	_
PC In	Mini D-Sub 15-	pin x 1 (Female)	Mini D-Sub 15-pin x 1 (Female)
Audio In (L/R)	Stereo Mini Jack (M3) x	1 (Shared with DVI-D In)	Pin Jack (L+R) x 1 set (Shared with DVI-D In)
DVI-I Out	-	-	DVI-I 29-pin x 1
USB	USB Connector (TYPE-A) x 1, DC 5 \	//500 mA (USB3.0 is not supported.)	USB Connector (TYPE-A) x 1, DC 5 V/500 mA (USB3.0 is not support
Serial In/Out	D-Sub 9-pin x 1 (Male)/ x 1 (Female), RS-232C Compat	tible D-Sub 9-pin x 1 (Male) / x 1, RS-232C Compatible	2.5 mm Phone Jack x 1 / x 1
DIGITAL LINK In/DIGITAL LINK Out	RJ45 x 1/ x 1, 100 BASE-TX, Compatible with Ic	ong reach mode and PJLink™ (Shared with LAN)	_
LAN	RJ45 x 1/ x 1, (100 BASE-TX, Compatible v	with PJLink™) (Shared with DIGITAL LINK)	RJ45 x 1, 10 BASE-T / 100 BASE-TX, Compatible with PJLink™
IR In/Out		ck (M3) x 1/ x 1	Stereo Mini Jack (M3) x 1 / x 1
Audio 1 In	Stereo Mini .		
Audio 2 In	L/R Pin		_
Audio Out	Stereo Mini Jack (A		Stereo Mini Jack (M3) x 1 0.5 V [rms]
, maio out	Variable (- ∞ ~ 0 dB) (1 kF		Variable (- $\infty \sim 0$ dB) (1 kHz 0 dB Input, 10 k $\Omega$ Load)
Power Requirements	220-240 V AC, 50 Hz/60 Hz	220-240 V AC, 50 Hz/60 Hz	220-240 V AC, 50 Hz/60 Hz
Power Consumption	300 W	300 W	185 W
Stand-by Condition	Approx. 0.5 W	Approx. 0.5 W	Approx. 0.5 W
Dimensions (W x H x D)	1210.6 x 681.3 x 97.3 mm (47.66" x 26.82" x 3.83")	1210.6 x 681.3 x 97.3 mm (47.66" x 26.82" x 3.83")	1213.4 x 684.2 x 98.0 mm (47.78" x 26.94" x 3.86")
Carton Size (W x H x D)	1395 x 848 x 280 mm (55.0" x 33.4" x 11.1")	1395 x 848 x 280 mm (55.0" x 33.4" x 11.1")	1395 x 848 x 280 mm (55.0" x 33.4" x 11.1")
Bezel Width	T/B/L/R: 0.44 mm (0.018")	T/B/L/R: 0.44 mm (0.018")	L/T: 2.25mm (0.089"), R/B: 1.25mm (0.049")
Bezel to Bezel *1	0.88 mm (0.034") (Multi Screen)	0.88 mm (0.034") (Multi Screen)	3.5 mm (0.14") (Multi Screen)
Weight	Approx. 23.0 kg (50.7 lbs.)		
•		Approx. 23.0 kg (50.7 lbs.)	27.0 kg (59.5 lbs.)
Gross Weight	Approx. 34.0 kg (75.0 lbs.)	Approx. 34.0 kg (75.0 lbs.)	37.0 kg (81.6 lbs.)
Pitch for Wall-Hanging	VESA compliant 400 x	400 mm (15.8" x 15.8")	VESA compliant 400 x 400 mm (15.8" x 15.8")
External Speaker		-	8 Ω, 20 W [10W + 10 W] (10% THD)
Orientation*2	Landscap		Landscape/Portrait
Tilting Angle <sup>N2</sup>		al Only	Vertical Only
Operating Environment	(32 °F to 95 °F)*4 / Humidity: 2	2 °F to 104 °F)*3 /0 °C to 35 °C 0 % to 80 % (No Condensation)	Temperature: 0 °C to 40 °C (32 °F to 104 °F)*3 /0 °C to 35 °C (32 °F to 95 °F)*4 / Humidity: 20% to 80% (No Condensation)
Storage Environment	Temperature:-20 °C to 60 °C (-4 °F to 140 °F)	/ Humidity: 10% to 90 % (Non condensation)	Temperature:-20 °C to 60 °C (-4 °F to 140 °F) / Humidity: 10 % to 90 % (Non condense
Operating Time*6	24 h	/day	24 h/day
Cover Frame Kit	_	_	_
Installation Mount	TY-VK55LV2	TY-VK55LV2	TY-VK55LV2
Early Warning Software*7	ET-SWA100/105 Series	ET-SWA100/105 Series	ET-SWA100/105 Series
Auto Display Adjustment Upgrade Kit*		TY-VUK10	TU-VUK10

<sup>\*1:</sup> Bezel-to-Bezel distance means the combined top and bottom (or left and right) bezel width of adjacent displays in multi-screen.

The gap between displays is not included. Note a gap of 0.5 mm (0.02°) or more is required when installing multiple displays.
\*2: Please contact your sales representative with regard to the tilt angle before installation.
\*3: For up to 1400 m (4593 ft) attitude. \*4: For between 1400m (4593 ft) to 2800 m (9186 ft) attitude. \*5: For up to 2000 m (6562 ft) attitude.

<sup>\*6:</sup> In case of long time, the moving image is recommended to be displayed. If you display a still picture for an extended period, the image retention might remain on the screen. However, image retention can gradually disappear by displaying a moving images.
\*7: Multi Monitoring & Control Software Ver. 2.1 or later is required. Suffix of the part number may differ depending on the license type.
\*8: Download the latest Video Wall Manager from Global Website in advance. (https://panasonic.net/cns/prodisplays/download/software/vwm/)

#### Narrow Bezel for Seamless Video Walls

VF2H/VF2 LFV9

Narrow frames on Panasonic's LCD Video Wall Series reduce bezel-to-bezel distance to a near-invisible 0.88 mm\*. Even when viewed close-up, screen borders are almost indiscernible, resulting in truly spectacular large-format images.

\* TH-55VF2H/55VF2 features 0.88 mm (0.03"), and TH-55LFV9 3.5 mm (0.14"), bezel-to-bezel distance. Bezel-to-bezel distance refers to the combined top and bottom (or left and right) bezel-width of adjacent displays in video-wall configuration. The gap between displays is not included. Note that a gap of 0.5 mm or more is required when installing multiple displays.

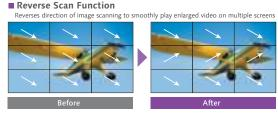




#### Improved Multi-Screen Video Visibility

VF2H/VF2

When high-speed video is played on multiple screens in a video wall, some image misalignment can occur between vertically adjacent panels. VF2H, and VF2 Series feature a Reverse Scan Function that alternates the scanning direction of vertically adjacent displays to improve image alignment. Frame Control Function, meanwhile, adjusts the number of video frames displayed to reproduce images with natural fluidity.



Note: Images are simulated

#### Delivers Stable Brightness for Up to 8 Years\*

VF2H/VF2

The VF2H, VF2 Series incorporates Long Life mode and a new Auto Brightness Adjustment function. In Long Life mode, backlight brightness is optimized to extend product life. Auto Brightness Adjustment function corrects light output automatically according to the rate of backlight deterioration to maintain constant brightness for longer.

\* Figure is approximate when operating continuously for 24 hours x 365 days.



Note: Assuming operating conditions of 25 °C ( $\pm$  2 °C). Environmental conditions and conditions of usage may affect brightness longevity and operating period. "On2" delivers approximately 60 % maximum specified backlight brightness. Author brightness Author brightness Author brightness Author and the turned on if panel illumination period has exceeded 1,000 hours. Note: Images and graphs are simulated.


#### Failover and Failback Safeguards Maintain Image Display

2H/VF2 LF\

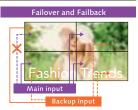
Digital signal inputs comprise one or two DVI-D terminals together with HDMI, DisplayPort, DIGITAL LINK\*, and USB terminals. If primary audio-video signals are interrupted, the display immediately switches to an alternative input. This makes the Panasonic LCD Video Wall Series well suited for use in control rooms and in other applications where uninterrupted playback is essential.

\* DIGITAL LINK available on VF2H, VF2 only. Display Port available on VF2H, VF2 only.

48



If AV signals via the primary input is interrupted, images are no longer displayed.



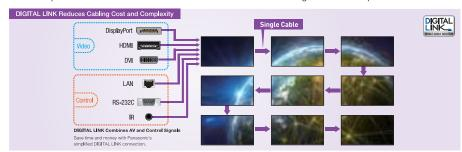
If the primary AV signal is interrupted, the system automatically switches to a backup input so video display is maintained

Note: Possible combinations of main/backup input signals are limited. For details, please visit the Panasonic website.

#### **DIGITAL LINK Simplifies Installation at Lower Cost**

VF2H/VF2

Based on HDBaseT™ technology, the DIGITAL LINK connection on VF2H, and VF2 Series displays supports audio, video, and control signal transmission over long distances, and can also be used to daisy-chain multiple displays via a single cable. This eliminates the need for video splitters and other routing devices. The LFV9 Series, meanwhile, supports daisy chain via DVI with separate video and control (serial or IR) connections. Note: CAT5e or higher STP cable required.



#### Installation Frame Simplifies Set-up

VF2H/VF2

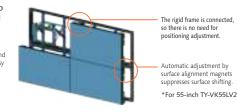
I FV9

49

The optional Installation Mount makes it much easier to configure a video wall. There's no need for complicated display positioning, and fluctuations between installers are covered. It also saves time and cuts labor costs.

Video wall fluctuations occur when the bezels are not correctly aligned vertically and horizontally and the surfaces are not properly adjusted. Installation is quick and easy using the rigid frame, with easy adjustment using surface alignment magnets. This structure also makes the displays easier to remove when performing maintenance.

\*Landscape setting only.




#### Video Wall Manager Software and Auto Display Adjustment Upgrade Kit

VF2H/VF2 LFV9

Panasonic's free Video Wall Manager software can be used with LCD Video Wall Series displays. With this software, you can calibrate display color using a color sensor<sup>1</sup> (optional), adjust display settings, and control and manage data via PC. If you upgrade this software with an optional TY-VUK10 Auto Camera Adjustment Kit, you can adjust brightness and color among multiple displays automatically using a compatible camera (Nikon D5200/D5300/D5500/D5600/D7500)<sup>2</sup>.

- 1: Applicable sensors: KONICA MINOLTA (CA-210, CA-310, CA-410 [Probe CA-VP427, CA-P410, CA-P427, CA-MP410 verified as of June 30, 2020]), Datacolor (Spyder4, Spyder5, SpyderX) X-Rite (11Pro2)
- 2: Available only with normal zoom lens: AF-S DX NIKKOR 18-55 mm f/3.5-5.6G VR, AF-S DX NIKKOR 18-140 mm f/3.5-5.6G ED VR, AF-S DX NIKKOR 18-55 mm f/3.5-5.6G VR II,
  AF-P DX NIKKOR 18-55 mm f/3.5-5.6G VR

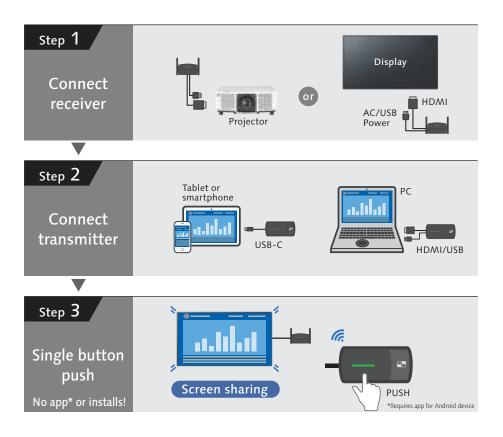
#### ■ With VF2 and TY-VUK10 connected



Auto Display Adjustment Upgrade Kit: https://panasonic.net/cns/prodisplays/products/ty-vuk10/

"PressIT" is a Panasonic's Wireless Presentation System that allows easy screen collaboration with just a single press of a button on a transmitter.

- 1 Easy connections with no app
- 2 Single button push a screen sharing
- 3 Multi-screen sharing up to 4



# Connects to mobile devices

Genuine Digital AV adaptor by Apple is required.

#### High-definition video max. resolution: 1920 x 1080 pixels, 60p

HDMI-CEC command compatible

Supports audio transmission

Low latency

image

# Presents 4 screens in Full HD [supports 4K]

Connects up to 32 transmitters at once

prevents interrupts

Share screen without transmitter

Shared from one transmitter to multiple receivers<sup>1</sup>

Lock mode

#### 1 Firmware update is required. For details, please contact your dealer

#### Lineup











1 Receiver (Box)

2 Receiver (Board)

(Board) 3 Transmitter

Transmitter 4 T (HDMI/USB)

4 Transmitter (USB Type-C) 5 Transmitter case

	Basi	c Set	Receiver (Box)	Receiver (Board)	Transmitte	er (HDMI)	Transmitter (	(USB Type-C)				
Model	TY-WPS1	TY-WPSC1	TY-WPR1	TY-SB01WP	TY-WP2B1	TY-WPB1	TY-WP2BC1	TY-WPBC1				
Applicable product	Flat Panel Display / Projector (Panasonic and others)	PC/Tablet/ Smartphones		SQ1/SQE2/ EQ2 Series		PC/Tablet/	'Smartphone					
What's included?	1 Receiver (Box) x1 3 Transmitter (HDMI) x2 5 Transmitter case x1	1 Receiver (Box) x1 4 Transmitter (USB Type-C) x2 5 Transmitter case x1	1 Receiver (Box)	2 Receiver x1	3 Transmitter (HDMI) x2 5 Case x1	3 Transmitter (HDMI) x1	4 Transmitter (USB Type-C) x2 5 Case x1	Transmitter (USB Type-C) x1				

#### **Specifications**

Product		Receiver (Box)	Receiver (Board)	Transmitter (HDMI)	Transmitter (USB Type-C)						
Max resolution/	Framerate	1920 x 1080/60p (max),	3840 x 2160/30p (max)	1920 x 108	0/60p (max)						
Number of simul connections	Iltaneous	3	2	-							
Number of sour simultaneous or			1	-	_						
Data Rate	Wired	10/100/10	00 (Mbps)		-						
	Wireless	Max. 867 Mbps		Max. 433 Mbps							
Frequency band	ı	5	GHz band 5,150 MHz - 5,25	50 MHz 36 40 44 48 Channe	el						
Wireless transm	ission protocol	IEEE802.	11/a/n/ac	IEEE802.11ac							
Security			WPA/WPA2/WPA3 (WPA3-	Enterprize is not supported)							
Reach (Max dist transmitter and		Max. 30 m (When the line of sight/wave conditions are good)									
Terminals		HDMI/USB-A (fe	male) /RJ45(LAN)	HDMI/USB-A (male)/ USB-A (female)	USB-C (male)/ USB-A (female)						
Power		DC 5 V/2 A	12 V/0.9 A (Display Power supply)	DC 5 \	//0.9 A						
Power consump	otion	10 W	10 W	4.5	i W						
Operating	Temperature	0 °C to 35 °C (32 °F to 95 °F)	0 °C to 55 °C (32 °F to 131 °F)	0 °C to 35 °C (	32 °F to 95 °F)						
Environment	Humidity	20 % to 80 % (No condensation)	20 % to 80 % (No condensation)	20 % to 80 % (N	lo condensation)						
Dimensions (W x H x D)		120 x 26 x 81 mm / 4.71" x 1.03" x 3.19" (Excluding antenna)	82 x 25 x 122 mm/ 3.22" x 0.99" x 4.78" (Excluding antenna)	51 x 21 x 73 mm / 2.00" x 0.80" x 2.86" (Excluding cables)	51 x 26 x 73 mm / 2.00" x 1.00" x 2.86" (Excluding cables)						
Weight		Approx. 181 g / 0.4 lbs	Approx. 125 g / 0.3 lbs	Approx. 110 g / 0.3 lbs	Approx. 110 g / 0.3 lbs						

\*Case: Dimensions (W x H x D: 151.3 x 41.6 x 198.0 mm (6.0" x 1.7" x 7.8")), Weight: Approx. 315 g/ 0.7 lbs

> For more information, please visit the following website. https://panasonic.net/cns/prodisplays/pressit





### **Fully Integrated Wireless Presentation System**

No cables, no dongles, no set-top boxes. All you have to do is present.





Flexible BYOD for SQE2, SQ1/H and EQ2 Series: Supports Airplay, Miracast, Chromecast



**4K UHD output resolution:** up to 4 windows on-screen



100% data encryption: Stable and secure system based on Linux Operating System



**Touch back function:** control your PC directly from the interactive display



Advanced administration: Can be managed and updated remotely using browser-based administration tools.



HTML-5 page: as a screensaver for on-screen display of images, videos or as digital signage player.

# PressIT360

# Providing a more realistic meeting with the 360-degree camera speakerphone





360	degree camera speakerphone
	TY-CSP1
Camera	Viewing angle: 360-degrees
Camera	Shooting resolution: 2560 x 1440@30p x 4
Microphone	7
Speaker	Output 3 W
Dimensions	Diameter φ63.4 mm/2.5" (excluding the pedestal part) x Height 285 mm/11.3"

#### Optimal Video and Audio Transmission

TY-CSP1 is a hybrid conference terminal that enables 360-degrees horizontal shooting using four cameras and features microphones and speaker that also cover a wide range of 360 degrees. It supports natural communication with people participating in web conferences with its clear sound collection and amplification.

#### **Simple Operation**

For easy set-up and use, video, audio and power are shared to the PC via a single USB Type-C cable to save labor when preparing for a meeting. Volume and Video views can be controlled using the buttons arranged on the main unit pedestal. Operating status is instantly visible from the colored LED ring on the unit, it is possible to operate it intuitively.

#### Installation and Portability

With a diameter of  $\phi 63.4$  mm (2.5 inches) that is easy to grip, it is possible to freely carry it around inside the office and easily carry out web conferences. Alternatively, it can be attached to a tripod or set securely fastened with security slots.

### Equipped with various video modes



**Dual View** 



Single View



Multi View



Surround View



Stable View

### Panasonic Software Line-up

In order to maximize the use of professional displays, Panasonic offers a variety of software and applications (some free of charge, and others for a fee).

#### Content Management Software Windows

Content Management Software makes it possible to create scheduling data and media playlist on a PC and save it to one or more USB memory. Insert the media into Space Players to execute the schedule. The software reduces complexity for temporary installations or where the device is frequently moved from place to place.



LISB memory

display to execute schedule

Compatible Display: SQ1H Series, SQ1 and EQ2 Series

https://panasonic.net/cns/prodisplays/download/software/

#### Auto Display Adjustment Upgrade Kit (TY-VUK10)

Panasonic's free Video Wall Manager software can be used with LCD Video Wall Series displays. With this software, you can calibrate display color using a color sensor, adjust display settings, and control and manage data via PC.

If software is upgraded with an optional TY-VUK10 Auto Display Adjustment Upgrade Kit, brightness and color among multiple displays can be automatically calibrated using a compatible camera ((Nikon D5200/D5300/D5500/D5600/D7500)\*.USB.

\* Available only with normal zoom lens: AF-S DX NIKKOR 18-55 mm f/3.5-5.6G VR, AF-S DX NIKKÓR 18-140 mm f/3.5-5.6G ED VR, AF-S DX NIKKOR 18-55 mm

f/3.5-5.6G VR II, AF-P DX NIKKOR 18-55 mm f/3.5-5.6G VR



For more information, please visit the PASS: https://panasonic.net/cns/prodisplays/pass/

#### Screen Transfer

Screen Transfer is a software that allows a computer screen to be displayed onto one or more displays of devices that are connected by wired LAN. See the User's Manual for the operating method.

\* Video distribution can be with existing IP network infrastructure



Version	Ver. 2.0	Ver. 1.0
Number of device connections	Max. 64 units	Max. 8 units
Bandwidth	Approx. 10 Mbps (regardless of the number of connected devices)	Approx. 80 Mbps (when 8 devices are connected)
Auto reconnection	Yes	-
Delivery status check	Yes	=

Compatible Display: SQ1H Series, SQ1 and EQ2 Series https://panasonic.net/cns/prodisplays/download/software/scr\_transfer/

\* The number of connections and functions may vary depending on the model. Please refer to the web for details.

#### Mobile App (iOS/Android)

#### **Wireless Projector**

This is an application that lets you send displayed screenshot, document files (PDF, PowerPoint, Excel, Word), and JPEG/PNG images saved to Android devices (tablets and smartphones) to a Panasonic wireless display over a wireless LAN (Wi-Fi), and display them. The application also lets you rotate the screen, enlarge or reduce the screen with a pinch operation, and flip through pages with a flick operation.



- - Dedicated wireless apps for iOS and Android™
  - Fewer stens to connect
  - · Wide media compatibility and functionality

For more information, please visit the Website: https://panasonic.net/cns/prodisplays/download/software/#wireless

#### Multi Monitoring & Control Software Windows



This free Panasonic software offers monitoring and control of up to 2,048 projectors and professional displays over a LAN network from a single PC to simplify management and maintenance while supporting stable operation. If you also purchase Early Warning Software (ET-SWA100), it will monitor the status of projectors and displays on the intranet and inform you of errors when it detects signs of trouble. This contributes to a lighter maintenance load and reduces costs.



\* Software function support varies by model.

Software & App

\* Multi Monitoring & Control Software Ver. 2.0 or higher is required to use the Early Warning function.

#### **Features**

#### Map Display

Image files, such as floor plans, can be loaded, and the icon for each device can be positioned by 'Drag & Drop'.



#### · Auto Search of the Devices to Be Registered

You can select the devices to be registered from devices automatically searched on the network.\*1

#### · Other Features

- Monitoring of the status of each device\*2
- Execution of control commands
- Scheduling function
- Delivery of the contents list\*3

#### Early Warning Function (ET-SWA100)

#### Maintenance Scheduling Suggestion\*3

It is easier to plan for maintenance by predicting the approximate time for maintenance and service based on the usage monitoring.

#### Video Stop Detection Using a Network Camera

Images of registered projectors or displays can be monitored regularly by a supported network camera\*4. You can also receive a notification when an abnormality such

as a blackout or an image freeze happens.

If you install 'Multi Monitoring & Control Software,' a free 90-day trial is automatically available.



Captured image when an abnormality happens is stored

- \*1: Some devices can't be registered using the auto search function depending on the device status and network environment.
- \*2: Software functionality varies depending on the model. \*3: Function for supported projectors and professional displays only.
- \*4: Panasonic Network camera (BB-S/DG-S/WV-S series), Panasonic PTZ camera (AW-UE70/HE40/HE130 series).

For more information about compatible displays, please visit the Website:

https://panasonic.net/cns/prodisplays/download/software/multi/dl\_files/DeviceList-Multi\_EN.pdf

Early Warning function License \* If you install "Multi Monitoring Control Software", a free 90 day trial. For more information, please visit the PASS: https://panasonic.net/cns/prodisplays/pass

### **SDM Accessories**

#### Supports the Next-Generation Intel® SDM Specification Slot Standard

The SQ1H/SQ1/SQE2/EQ2 Series is equipped with the new Intel® SDM specification slot standard that supports 4K signals. With this expansion slot, it is possible to tailor the display and its connectivity to the application. You can easily integrate a built-in PC and add various interfaces.



#### Wolfvision Cynap Pure -integrated Wireless Presentation System

#### No Cable. No Dongle. No Set-Top Box. Just Present.

Panasonic fully integrates WolfVision's Cynap Pure powerful BYOD wireless presentation solution into its SQ1H/SQ1/SQE2/EQ2 displays using the Intel® Smart Display Module slot. The unified collaboration system is the perfect, integrated solution for meeting rooms, classrooms and huddle spaces with a discrete design, no cabling and no need for additional applications, software and driver downloads or dongles and set-top boxes. Installation inside the screen is straightforward, and units can be managed and updated remotely using browser-based administration tools.







#### **Key Features**

- · Screen Mirroring using Miracast technology. Supports iOS, iPadOS, Android, Windows, Chrome OS, macOS
- 4K output resolution
- Up to 4 window on-screen display

- Touch back support, enables remote control of laptops while working at a shared multi-touch screen.
- Also compatible with the Panasonic interactive touchscreen SQE1-IR/IG and SQ1-IG versions of the display range for easy control by touch and for on-screen annotations

#### Panasonic Wireless Presentation System

#### **Efficient Meeting Room Collaboration**

The System allows up to easily switch between up to four presenters to display visual and audio content on their Panasonic displays or projectors removing the need for cables. Users simply connect the transmitter to any device and press the button to share content on the display or through a projector.

It is also possible to share from mobile devices with an app. Two types of receivers are possible: The SDM receiver is designed to perfectly fit inside the Intel® SDM expansion slot of the Panasonic SQ1H/SQ1/SQE2/EQ2 displays. For Panasonic displays and projectors without an SDM slot for the receiver. a set-top box version of the system can be connected to the device by cable.







TY-SB01WP



#### **Key Features**

- Two versions: basic with the set-top-box or cable-less with the SDM-S board receiver.
- · Plug and Play: no dedicated software installation is necessary for the PC
- · Audio and FHD Video over Wireless transmission, IEEE802.11ac compliant



#### 12G SDI - SDM Board

#### **Perfect for Broadcasting Environment**

Just by plugging the SDI terminal board into its Intel® SDM slot you can directly connect the SQ1, SQ1-IG and EQ2 series displays to a Pro AV source, saving the need for optional equipment like converters that normally bring latency into the production chain. You can transmit uncompressed, unencrypted digital video signals over up to 100m with a single BNC cable, in environments where cabling could be unplugged or tripped over.

This SDM-SDI Terminal Board makes the SO range of displays perfect for a broadcast environment, with its great colour reproduction and high contrast with HDR and BT.2020 emulation.



#### **Key Features**

- TY-SB01QS- compatible with 3G-SDI,12G SDI, HD-SDI audio and video formats
- To be plugged inside professional displays with Intel SDM slot
- Maximum Transmission distance 100m with BNC cable







59

		High Br	ightness						Stan	dard/In	teractiv	е								
Optional Ac	cessories	ТН-865Q1H	ТН-758Q1Н	TH-98SQ1	TH-86SQ1/IG	TH-75SQ1/IG	TH-65SQ1/IG	TH-55SQ1/IG	TH-49SQ1	TH-98SQE2	TH-86SQE2	TH-75SQE2	TH-65SQE2	TH-55SQE2	TH-50SQE2	TH-43SQE2	TH-86SQE1/ IG/IR	TH-75SQE1/ IG/IR	TH-65SQE1/ IG/IR	TH-55SQE1/ IG/IR
Screen Size (inch)				98	86		65			98	86		65			43		75	65	55
FUNCTION BOARD																				
12G-SDI Terminal Board	TY-SB01QS	Yes*1	Yes*1	Yes*2	Yes*2	Yes*2	Yes*2	Yes*2	Yes*2	Yes	Yes	Yes	Yes	Yes	Yes	Yes*3	Yes*3	Yes*3	Yes*3	Yes*3
Wireless Presentation System Receiver Board	TY-SB01WP	Yes	Yes	Yes	Yes	Yes	Yes	Yes	Yes	Yes	Yes	Yes	Yes	Yes	Yes	Yes	Yes	Yes	Yes	Yes
MOUNTING OPTIONS																				
Pedestal	TY-ST75PE9	-	-	-	-	Yes	-	-	-	-	-	-	-	-	-	-	-	-	-	-
	TY-ST55PE9	-	-	-	-	-	Yes	Yes	-	-	-	-	-	-	-	-	-	-	-	-
	TY-ST43PE9	-	-	-	-	-	-	-	Yes	-	-	-	-	-	-	-	-	-	-	-
	TY-ST43PE8	-	-	-	-	-	-	-	-	-	-	-	-	-	-	-	-	-	-	-
	TY-ST32PE1	-	-	-	-	-	-	-	-	-	-	-	-	-	-	-	-	-	-	-
Wall-hanging Bracket	TY-WK98PV1	Yes	Yes	Yes	Yes	Yes	Yes	-	-	-	-	-	-	-	-	-	-	-	-	-
Installation Mount (Landscape setting only)	TY-VK55LV2	-	-	-	-	-	-	-	-	-	-	-	-	-	-	-	-	-	-	-
Pitch for Wall Hanging	800 x 500 (M8)	-	-	Yes	-	-	-	-	-	-	-	-	-	-	-	-	-	-	-	-
(VESA compliant models)*6	800 x 400 (M8)	-	-	-	-	-	-	-	-	Yes	-	-	-	-	-	-	-	-	-	-
	600 x 500 (M8) 600 x 400 (M8)	Yes	- Yes	-	- Yes	-	-	-	-	-	- Yes	- Yes	-	-	-	-	Yes	- Yes	-	-
	600 x 400 (M8)	162	162	-	res	- Yes	-	-	_	-	162	162	-	-	-	-	163	162	-	-
	400 x 400 (M8)	1	_	_	_	162		-	-	_	-	-	-	-	-		_	-	-	-
	400 x 400 (M6)	-	_	_	_	-	Yes	Yes	Yes	_	_	_	Yes	_	_	_	-	_	Yes	-
	400 x 400 (M6)		_	_	_	_	-	-	-	_	-	-	-	Yes	-	-	-	-	-	Yes
	200 x 200 (M6)	-	-	-	_	_	-	-	-	-	-	-	-	-	Yes	Yes	-	-	-	-
	100 x 100 (M4)	-	-	-	-	-	-	-	-	-	-	-	-	-	-	-	-	-	-	-
OTHERS																				
DIGITAL LINK Switcher	ET-YFB200G	Yes	Yes	Yes	Yes	Yes	Yes	Yes	Yes	-	-	-	-	-	-	-	-	-	-	-
Digital Interface Box	ET-YFB100G	-	-	Yes	Yes	Yes	Yes	Yes	Yes	-	-	-	-	-	-	-	-	-	-	-

The specification has a case to change without notice.

For information that is not included on this page, please visit the following website:

https://panasonic.net/cns/prodisplays/index.html

<sup>1:</sup> This terminal board is supported only when the main software version of the display is 1.20 or later and the sub software version of the display is 01.10 or later.Please contact your sales representative with regard to details.

<sup>2:</sup> This terminal board is supported only when the main software version of the display is 4.50 or later and the sub software version of the display

is 04.50 or later. Please contact your sales representative with regard to details.

<sup>3:</sup> Some functions are not supported.

<sup>4:</sup> This terminal board is supported only when the main software version of the display is 2.30 or later and the sub software version of the display

is 02.20 or later. Please contact your sales representative with regard to details.

<sup>5:</sup> This terminal board is supported only when the main software version of the display is 3.5000 or later and the sub software version of the display

is 03.50 or later. Please contact your sales representative with regard to details.

<sup>6:</sup> Please use VESA Standard compliant metal fittings when attaching the display on a stand or wall.

			Sta	andard/	Interact	tive		Entry/Interactive							Vi	all					
Optional Ac	cessories	TH-86EQ2/ PCAP	TH-75EQ2/ PCAP	TH-65EQ2/ PCAP	TH-55EQ2/ PCAP	TH-50EQ2/ PCAP	TH-43EQ2/ PCAP	TH-98CQE2	TH-86CQE2	TH-75CQE2	TH-65CQE2	TH-55CQE2	TH-50CQE2	TH-43CQE2	TH-86CQE1/IR	TH-75CQE1/IR	TH-65CQE1/IR	TH-55CQE1/IR	TH-55VF2H	TH-55VF2	TH-55LFV9
Screen Size (inch)		86	75	65	55	50	43	98	86	75	65	55	50	43	86	75	65	55	55	55	55
FUNCTION BOARD																					
12G-SDI Terminal Board	TY-SB01QS	Yes	Yes	Yes	Yes	Yes	Yes	-	-	-	-	-	-	-	-	-	-	-	-	-	-
Wireless Presentation System Receiver Board	TY-SB01WP	Yes	Yes	Yes	Yes	Yes	Yes	-	-	-	-	-	-	-	-	-	-	-	-	-	-
MOUNTING OPTIONS																					
Pedestal	TY-ST75PE9	-	Yes	Yes	-	-	-	-	-	-	-	-	-	-	-	-	-	-	-	-	-
	TY-ST55PE9	-	-	-	Yes	-	-	-	-	-	-	-	-	-	-	-	-	-	-	-	-
	TY-ST43PE9	-	-	-	-	Yes	Yes	-	-	-	-	-	-	-	-	-	-	-	-	-	-
	TY-ST43PE8	-	-	-	-	-	-	-	-	-	-	-	-	-	-	-	-	-	-	-	-
	TY-ST32PE1	-	-	-	-	-	-	-	-	-	-	-	-	-	-	-	-	-	-	-	-
Wall-hanging Bracket	TY-WK98PV1	Yes	Yes	Yes	-	-	-	-	-	-	-	-	-	-	-	-	-	-	-	- :	-
	TY-VK55LV2	-	-	-	-	-	-	-	-	-	-	-	-	-	-	-	-	-	Yes	Yes	Yes
Pitch for Wall Hanging	800 x 500 (M8)	-	-	-	-	-	-	-	-	-	-	-	-	-	-	-	-	-	-	-	-
(VESA compliant models)	800 x 400 (M8)	-	-	-	-	-	-	-	Yes	-	-	-	-	-	Yes	-	-	-	-	-	-
	600 x 500 (M8)	-	-	-	-	-	-	-	-	-	-	-	-	-	-	-	-	-	-		-
	600 x 400 (M8)	Yes	Yes	-	-	-	-	-	-	Yes	Yes	-	-	-	-	Yes	Yes	-	-	-	-
	600 x 400 (M6)	-	-	Yes	-	-	-	-	-	-	-	-	-	-	-	-	-	-	-		-
	400 x 400 (M8)	-	-	-	-	-	-	-	-	-	-	-	-	-	-	-	-	-	-	-	-
	400 x 400 (M6)	-	-	-	Yes	Yes	-	-	-	-	-	Yes	-	-	-	-	-	Yes	Yes	Yes	Yes
	400 x 200 (M6)	-	-	-	-	-	-	-	-	-	-	-	Yes	-	-	-	-	-	-	-	-
	200 x 200 (M6)	-	-	-	-	-	Yes	-	-	-	-	-	-	Yes	-	-	-	-	-		-
	100 x 100 (M4)	-	-	-	-	-	-	-	-	-	-	-	-	-	-	-	-	-	-	-	-
OTHERS																					
DIGITAL LINK Switcher	ET-YFB200G	-	-	-	-	-	-	-	-	-	-	-	-	-	-	-	-	-	Yes	Yes	Yes
Digital Interface Box	ET-YFB100G		-	-	-	-	-	-	-	-	-	-	-	-	-	-	-	-	Yes	Yes	Yes

The specification has a case to change without notice. \*1: The availability varies depending on the country.

For information that is not included on this page, please visit the following website: https://panasonic.net/cns/prodisplays/index.html

	High Brightness Standard/Interactive																		
<b>F</b> eatures	ТН-865Q1H	ТН-755Q1Н	TH-985Q1	TH-86SQ1/IG	TH-75SQ1/IG	TH-65SQ1/IG	TH-55SQ1/IG	TH-495Q1	TH-98SQE2	TH-86SQE2	TH-75SQE2	TH-65SQE2	TH-55SQE2	TH-50SQE2	TH-43SQE2	TH-86SQE1/ IG/IR	TH-75SQE1/ IG/IR	TH-65SQE1/ IG/IR	TH-55SQE1/ IG/IR
Size (inch)	86	75	98	86	75	65	55	49	98	86	75	65	55	50	43	86	75	65	55
⊋ DIGITAL LINK	Yes*1	Yes*1	Yes*1	Yes*1	Yes*1	Yes*1	Yes*1	Yes*1	-	-	-	-	-	-	-	-	-	-	-
Function Slot	Intel*	SDM			Intel® SDA			Intel® SDM				Intel® SDM						SDM	
Operating Time	24	24	24	24	24	24	24	24	24	24	24	24	24	24	24	24	24	24	24
Protective Glass		-	-	Only SQ1-IG	:	-				-					-	Only SQE1-IG and SQE1-IR	Only SQE1-IG and SQE1-IR	Only SQE1-IG and SQE1-IR	Only SQE1-IC
Touch Operation	-	-	-	:	Only SQ1-IG	Only SQ1-IG	Only SO1-IG	_	_	_	_	-	_	-	-	Only SQE1-IG and SQE1-IR	Only SQE1-IG and SQE1-IG	Only SQE1-IG and SQE1-IR	Only SQE1-IR and SQE1-IR and SQE1-IR
Wireless Function		-	-	Only 3Q 1-10	Olly SQ1-10	Only SQ 1-10	- Unity 3Q 1-1G	-	Yes	Yes	Yes	Yes	Yes	Yes	Yes	Yes	Yes	Yes	Yes
Color Management	_	-axis	-	-	12-axis	: -	-	12-axis	-	-	-	-	163	-	165	-	165	-	103
Color Enhancement	Yes	Yes	Yes	Yes	Yes	Yes	Yes	Yes	-	-	-	-	-	-	-	-	-	-	
Dynamic Backlight	Yes	Yes	Yes	Yes	Yes	Yes	Yes	Yes	Yes	Yes		Yes	Yes	Yes	Yes	-	_	-	_
Dynamic Backlight  Dynamic Contrast							:	: : :	res -	Yes -	Yes	Yes -	res	Yes -	res		- Yes	- Yes	- Yes
)   - <del>-</del>	Yes	Yes	Yes	Yes	Yes	Yes	Yes	Yes			-		-		-	Yes			:
Frame Creation	Yes	-	Yes	Yes	Yes	-	-		-	-	-	-	-	-	-	-	-	-	-
Gradation Smoother	Yes	Yes	Yes	Yes	Yes	Yes	Yes	Yes	-	-	-	-	-	-	-	-	-	-	-
Local Dimming	Yes	Yes	Yes	Yes	Yes	Yes	Yes	Yes	Yes	-	-	-	-	-	-	-	-	-	-
Refine Enhancer	Yes	Yes	Yes	Yes	Yes	Yes	Yes	Yes	-	-	-	-	-	-	-	-	-	-	-
Failover/Failback	Yes	Yes	Yes	Yes	Yes	Yes	Yes	Yes	-	-	-	-	-	-	-	-	-	-	-
Input Search (No Signal Auto Switch Setting/Input Signal Search)	Yes	Yes	Yes	Yes	Yes	Yes	Yes	Yes	Yes	Yes	Yes	Yes	Yes	Yes	Yes	Yes	Yes	Yes	Yes
Audio Input Select (Switching)	Yes	Yes	Yes	Yes	Yes	Yes	Yes	Yes	-	-	-	-	-	-	-	-	-	-	-
Cisco Webex Certified	-	-	-	-	-	-	-	-	-	-	-	-	-	-	-	-	-	-	-
LAN Control (Network Control)	Yes	Yes	Yes	Yes	Yes	Yes	Yes	Yes	Yes	Yes	Yes	Yes	Yes	Yes	Yes	Yes	Yes	Yes	Yes
Memory Viewer/Auto Play	Yes	Yes	Yes	Yes	Yes	Yes	Yes	Yes	Yes*6	Yes*6	Yes*6	Yes*6	Yes*6	Yes*6	Yes*6	Yes*6	Yes*6	Yes*6	Yes*6
PJLink™ Protocol	Yes	Yes	Yes	Yes	Yes	Yes	Yes	Yes	Yes	Yes	Yes	Yes	Yes	Yes	Yes	Yes	Yes	Yes	Yes
Power Management Mode/Eco Mode	Yes	Yes	Yes	Yes	Yes	Yes	Yes	Yes	Yes	Yes	Yes	Yes	Yes	Yes	Yes	Yes	Yes	Yes	Yes
Remote ID Control (Function)	Yes	Yes	Yes	Yes	Yes	Yes	Yes	Yes	-	-	-	-	-	-	-	-	-	-	-
Serial ID Control (Function)	Yes	Yes	Yes	Yes	Yes	Yes	Yes	Yes	Yes	Yes	Yes	Yes	Yes	Yes	Yes	Yes	Yes	Yes	Yes
USB Media Player	Yes	Yes	Yes	Yes	Yes	Yes	Yes	Yes	Yes	Yes	Yes	Yes	Yes	Yes	Yes	Yes	Yes	Yes	Yes
Web Browser Control	Yes	Yes	Yes	Yes	Yes	Yes	Yes	Yes	-	-	-	-	-	-	-	-	-	-	-
Auto Setup	Yes	Yes	Yes	Yes	Yes	Yes	Yes	Yes	Yes	Yes	Yes	Yes	Yes	Yes	Yes	Yes	Yes	Yes	Yes
Built-in Whiteboard	-	-	-	-	-	-	-	-	-	-	-	-	-	-	-	-	-	-	-
Conference Audio Mode	Yes	Yes	Yes*8	Yes*8	Yes	Yes	Yes	Yes	-	-	-	-	-	-	-	-	-	-	-
Data Cloning	USB	/LAN			USB/LAN	ĺ		USB/LAN				USB					U	SB	
HDMI CEC	Yes	Yes	Yes	Yes	Yes	Yes	Yes	Yes	Yes	Yes	Yes	Yes	Yes	Yes	Yes	Yes	Yes	Yes	Yes
Multi Input Display*9	Yes	Yes	Yes	Yes	Yes	Yes	Yes	Yes	-	-	-	-	-	-	-	-	-	-	-
No Activity Power Off	Yes	Yes	Yes	Yes	Yes	Yes	Yes	Yes	Yes	Yes	Yes	Yes	Yes	Yes	Yes	Yes	Yes	Yes	Yes
Off Timer Setting	Yes	Yes	Yes	Yes	Yes	Yes	Yes	Yes	-	-	-	-	-	-	-	Yes	Yes	Yes	Yes
Power on Screen Delay	Yes	Yes	Yes	Yes	Yes	Yes	Yes	Yes	Yes	Yes	Yes	Yes	Yes	Yes	Yes	Yes	Yes	Yes	Yes
Set up Timer	Yes	Yes	Yes	Yes	Yes	Yes	Yes	Yes	Yes	Yes	Yes	Yes	Yes	Yes	Yes	Yes	Yes	Yes	Yes
Startup Image Settings/No signal image settings	Yes	Yes	Yes	Yes	Yes	Yes	Yes	Yes	-	-	-	-	-	-	-	-	-	-	-
Daisy Chain Connection*10	Yes	Yes	Yes	Yes	Yes	Yes	Yes	Yes	-	-	-	-	-	-	-	-	-	-	-
Fan-less Design	-	-	Yes	Yes	Yes	Yes	Yes	Yes	Yes	Yes	Yes	Yes	Yes	Yes	Yes	Yes	Yes	Yes	Yes
Multi Screen (Multi Display Setting)*11	Yes	Yes	Yes	Yes	Yes	Yes	Yes	Yes	Yes	Yes	Yes	Yes	Yes	Yes	Yes	Yes	Yes	Yes	Yes
Portrait	Yes	Yes	Yes	Yes	Yes	Yes	Yes	Yes	Yes	Yes	Yes	Yes	Yes	Yes	Yes	Yes	Yes	Yes	Yes
Portrait Zoom Mode	Yes	Yes	Yes*8	Yes*8	Yes	Yes	Yes	Yes	-	-	-	-	-	-	-	-	-	-	-
USB Memory Network Setting	Yes	Yes	Yes	Yes	Yes	Yes	Yes	Yes	-	-	-	-	-	-	-	-	-	-	-
Content Management Software (free)	Yes	Yes	Yes	Yes	Yes	Yes	Yes	Yes	-	-	-	-	-	-	-	-	-	-	-
Screen Transfer (free)	Yes*12	Yes*12	Yes*13	Yes*13	Yes*13	Yes*13	Yes*13	Yes*13	-	-	-	-	-	-	-	-	-	-	-
Multi Monitoring & Control Software Compatible (free)	Yes	Yes	Yes	Yes	Yes	Yes	Yes	Yes	Yes	Yes	Yes	Yes	Yes	Yes	Yes	Yes	Yes	Yes	Yes
Early Warning Software Compatible (ET-SWA100 Series)*16	Yes	Yes	Yes	Yes	Yes	Yes	Yes	Yes	Yes	Yes	Yes	Yes	Yes	Yes	Yes	Yes	Yes	Yes	Yes
Video Wall Manager (free)	Yes	Yes	Yes	Yes	Yes	Yes	Yes	Yes	-	-	-	-		-		-		-	
Auto Display Adjustment Upgrade Kit (TY-VUK10)	-	-	Yes	Yes	Yes	Yes	Yes	Yes	_		_		_			_			
riaco Display rajustinent operade (it (ii volcio)	_	: -	103	1 103	103	1 103	103	103	-		-			: -		_	: -	-	: -

<sup>\*1:</sup> Long Reach Mode compatible. \*2: Multi Dynamic Backlight. \*3: Local Dimming on LFV9 Series is always set. \*4: Backup input only \*5: This function is compatible with the Software Main Version 2.2000 or later. Please contact your sales representative with regard to details. \*6: The playable application format, GUI, and operation procedure for the SQE1, CQE1 Series' Media Player function areas different from of other models. \*7: Some files cannot be played back even if they are in the supported format. Regarding restrictions, see the operating instructions. \*8: These functions on the 98/86-inch models are compatible with the Software Main Version 3.0000 or later. Please contact your sales representative with regard to details. \*9: The number of units that can be set as a group varies depending on the model. For details, see the

operating instructions of each model. \*10: Some models only support IR connection. \*11: There are restrictions on the input signal and 4-Input Multi Display function.

3G-SDI input and 4K images are not supported by the 4-Input Multi Display function. For details, see the operating instructions of each model. \*12: The Software Main Version 1.10 or later is required. \*13: The Software Main Version 2.70 or later is required. \*15: The Software Main Version 2.70 or later is required. \*15: The Software Main Version 2.70 or later is required. \*16: The part number suffix may differ on the license type. Multi Monitoring & Control Software Ver.2.0 or later is required. Note: The specifications may vary depending on the model, even for the same function. For details, see the operating instructions of each model.

		Sta	andard/	Interact	tive			Standard/Interactive							
<b>F</b> eatures	TH-86EQ2	TH-75EQ2	TH-65EQ2	TH-55EQ2	TH-50EQ2	TH-43EQ2		TH-86EQ2-PCAP	TH-75EQ2-PCAP	TH-65EQ2-PCAP	TH-55EQ2-PCAP	TH-50EQ2-PCAP			
(inch)	86	75	65	55	50	43		86	75	65	55	50			
DIGITAL LINK	-	-	-	_	_	_	 	-	-	_	-	-	-		
Function Slot		:		SDM	:	:			i	: Intel <sup>®</sup>		:	ė		
Operating Time	18	18	18	18	18	18		18	18	18	18	18			
Protective Glass	-	- 10	- 10	-	- 10	- 10		-	-	-	- 10	-			
ouch Operation		_	_		-	-		Yes	Yes	Yes	Yes	Yes			
Vireless Function	-		-	-	-	-		162	res	162	162	162			
Color Management	_	: -	: -	axis		-		-	-	12	axis	: -			
Color Enhancement	Yes	Yes	Yes	Yes	Yes	Yes		Yes	Yes	Yes	Yes	Yes			
Dynamic Backlight	Yes	Yes	Yes	Yes	Yes	Yes		Yes	Yes	Yes	Yes	Yes			
Dynamic Backlight Dynamic Contrast				1	:				1			:			
	Yes	Yes	Yes	Yes	Yes	Yes		Yes	Yes	Yes	Yes	Yes	4		
rame Creation	-	-	-	-	-	-		-	-	-	-	-			
Gradation Smoother	Yes	Yes	Yes	Yes	Yes	Yes		Yes	Yes	Yes	Yes	Yes			
ocal Dimming	Yes	Yes	-	-	-	-		Yes	Yes	-	-	-	ı		
Refine Enhancer	Yes	Yes	Yes	Yes	Yes	Yes		Yes	Yes	Yes	Yes	Yes	+		
ailover/Failback	Yes	Yes	Yes	Yes	Yes	Yes		Yes	Yes	Yes	Yes	Yes	1		
nput Search (No Signal Auto Switch Setting/Input Signal Search)	Yes	Yes	Yes	Yes	Yes	Yes		Yes	Yes	Yes	Yes	Yes	1		
Audio Input Select (Switching)	Yes	Yes	Yes	Yes	Yes	Yes		Yes	Yes	Yes	Yes	Yes			
Cisco Webex Certified	-	-	-	-	-	-		-	-	-	-	-			
AN Control (Network Control)	Yes	Yes	Yes	Yes	Yes	Yes		Yes	Yes	Yes	Yes	Yes			
Aemory Viewer/Auto Play	Yes	Yes	Yes	Yes	Yes	Yes		Yes	Yes	Yes	Yes	Yes			
PJLink™ Protocol	Yes	Yes	Yes	Yes	Yes	Yes		Yes	Yes	Yes	Yes	Yes			
Power Management Mode/Eco Mode	Yes	Yes	Yes	Yes	Yes	Yes		Yes	Yes	Yes	Yes	Yes			
Remote ID Control (Function)	Yes	Yes	Yes	Yes	Yes	Yes		Yes	Yes	Yes	Yes	Yes			
Gerial ID Control (Function)	Yes	Yes	Yes	Yes	Yes	Yes		Yes	Yes	Yes	Yes	Yes			
JSB Media Player	Yes	Yes	Yes	Yes	Yes	Yes		Yes	Yes	Yes	Yes	Yes			
Veb Browser Control	Yes	Yes	Yes	Yes	Yes	Yes		Yes	Yes	Yes	Yes	Yes			
Auto Setup	Yes	Yes	Yes	Yes	Yes	Yes		Yes	Yes	Yes	Yes	Yes	T		
Built-in Whiteboard	-	-	-	-	-	-		-	-	-	-	-			
Conference Audio Mode	Yes	Yes	Yes	Yes	Yes	Yes		Yes	Yes	Yes	Yes	Yes	1		
Data Cloning				/LAN						USB/	LAN				
HDMI CEC	Yes	Yes	Yes	Yes	Yes	Yes		Yes	Yes	Yes	Yes	Yes	Т		
Multi Input Display*9	-	-	-	-	-	-		-	-	-	-	-	İ		
No Activity Power Off	Yes	Yes	Yes	Yes	Yes	Yes		Yes	Yes	Yes	Yes	Yes			
Off Timer Setting	Yes	Yes	Yes	Yes	Yes	Yes		Yes	Yes	Yes	Yes	Yes			
Power on Screen Delay	Yes	Yes	Yes	Yes	Yes	Yes		Yes	Yes	Yes	Yes	Yes			
Set up Timer	Yes	Yes	Yes	Yes	Yes	Yes		Yes	Yes	Yes	Yes	Yes	i		
startup Image Settings/No signal image settings	Yes	Yes	Yes	Yes	Yes	Yes		Yes	Yes	Yes	Yes	Yes			
Daisy Chain Connection*10				Ronly					i		R only		Ė		
an-less Design	Yes	Yes	Yes	Yes	Yes	Yes		Yes	Yes	Yes	Yes	Yes	T		
Multi Screen (Multi Display Setting)*11	Yes	Yes	Yes	Yes	Yes	Yes		Yes	Yes	Yes	Yes	Yes	İ		
Portrait	Yes	Yes	Yes	Yes	Yes	Yes		Yes	Yes	Yes	Yes	Yes			
Portrait Zoom Mode	Yes*5	Yes*5	Yes*5	Yes*5	Yes*5	Yes*5		Yes*5	Yes*5	Yes*5	Yes*5	Yes*5	İ		
JSB Memory Network Setting	Yes	Yes	Yes	Yes	Yes	Yes		Yes	Yes	Yes	Yes	Yes	Ŧ		
Content Management Software (free)	Yes	Yes	Yes	Yes	Yes	Yes		Yes	Yes	Yes	Yes	Yes	÷		
Green Transfer (free)	Yes*14	Yes*14	Yes*14	Yes*14	Yes*14	Yes*14		Yes	Yes	Yes	Yes	Yes			
Multi Monitoring & Control Software Compatible (free)	Yes	Yes	Yes	Yes	Yes	Yes		Yes	Yes	Yes	Yes	Yes	i		
Early Warning Software Compatible (ET-SWA100 Series)*16	Yes	Yes	Yes	Yes	Yes	Yes		Yes	Yes	Yes	Yes	Yes			
		. 103	. 103	. 102	. 103	. 103	I .	1 1 22	1 C2	100	: 100	: 102	1		
/ideo Wall Manager (free)	Yes	Yes	Yes	Yes	Yes	Yes		Yes	Yes	Yes	Yes	Yes			

Note: The specifications may vary depending on the model, even for the same function. For details, see the operating instructions of each model.

<sup>\*1:</sup> Long Reach Mode compatible. \*2: Multi Dynamic Backlight.

<sup>\*3:</sup> Local Dimming on LFV9 Series is always set.

<sup>\*4:</sup> Backup input only

<sup>\*5:</sup> This function is compatible with the Software Main Version 2.2000 or later. Please contact your sales representative with regard to details.

<sup>\*6:</sup> The playable application format, GUI, and operation procedure for the SQE1, CQE1 Series' Media Player function areas different from of other models.

<sup>\*7:</sup> Some files cannot be played back even if they are in the supported format. Regarding restrictions, see the operating instructions.

<sup>\*8:</sup> These functions on the 98/86-inch models are compatible with the Software Main Version 3.0000 or later. Please contact your sales representative with regard to details.

<sup>\*9:</sup> The number of units that can be set as a group varies depending on the model. For details, see the operating instructions of each model.

<sup>\*10:</sup> Some models only support IR connection.

<sup>\*11:</sup> There are restrictions on the input signal and 4-Input Multi Display function. 3G-SDI input and 4K images are not supported by the 4-Input Multi Display function. For details, see the operating instructions of each model.

<sup>\*12:</sup> The Software Main Version 1.10 or later is required.

<sup>\*13:</sup> The Software Main Version 4.40 or later is required.

<sup>\*14:</sup> The Software Main Version 2.70 or later is required.

<sup>\*15:</sup> The Software Main Version 2.70 or later is required. \*16: The part number suffix may differ on the license type.

Multi Monitoring & Control Software Ver.2.0 or later is required.

		E	ntry/In	teractiv	'e		Entry/Interactive					Video Wall			
<b>F</b> eatures	TH-98CQE2	TH-86CQE2	TH-75CQE2	TH-65CQE2	TH-55CQE2	TH-50CQE2	TH-43CQE2	TH-86CQE1/IR	TH-75CQE1/IR	TH-65CQE1/IR	TH-55CQE1/IR	ТН-55VF2Н	TH-55VF2	TH-55LFV9	
Size (inch)	98	86	75	65	55	50	43	86	75	65	55	55	55	55	
S DIGITAL LINK	-	-	-	-	-	-	-	-	-	-	-	Yes	Yes	-	
Function Slot Operating Time Protective Glass	-	_		_	_		_	_	_		_	-	-	_	
Operating Time	24	16	16	16	16	16	16	16	16	16	16	24	24	24	
Protective Glass	-	_	-	_	-		-	Only CQE1-IR		Only CQE1-IR	Only CQE1-IR		_		
Touch Operation	_	_	_	_	_	_	-	Only CQE1-IR	Only CQE1-IR	Only CQE1-IR	Only CQE1-IR	_	_		
Wireless Function	Yes	Yes	Yes	Yes	Yes	-	-	_							
Color Management	162	162	103	-	162	103	163	162	163	163	103	-	-	_	
Color Enhancement	-	-	-	-	-	-	-	-	-	-	-	Yes	Yes	Yes	
Dynamic Resklight		-	-	-	-	-	-	-	-	-	-	Yes*2	Yes*2	168	
Dynamic Backlight Dynamic Contrast				1										-	
Dynamic Contrast	Yes	Yes	Yes	Yes	Yes	Yes	Yes	Yes							
Frame Creation	-	-	-	-	-	-	-	-	-	-	-	-	-	-	
Gradation Smoother	-	-	-	-	-	-	-	-	-	-	-	-	-	-	
Local Dimming	-	-	-	-	-	-	-	-	-	-	-	Yes	Yes	Yes*	
Refine Enhancer	-	-	-	-	-	-	-	-	-	-	-	Yes	Yes	-	
Failover/Failback	-	-	-	-	-	-	-	-	-	-	-	Yes	Yes	Yes	
Input Search (No Signal Auto Switch Setting/Input Signal Search)	Yes	Yes	Yes	Yes	Yes	Yes	Yes	Yes							
Audio Input Select (Switching)	-	-	-	-	-	-	-	-	-	-	-	Yes	Yes	-	
Cisco Webex Certified	-	-	-	-	-	-	-	-	-	-	-	-	-	-	
LAN Control (Network Control)	Yes	Yes	Yes	Yes	Yes	Yes	Yes	Yes							
Memory Viewer/Auto Play	Yes*6	Yes*6	Yes*6	Yes*6	Yes*6	-	-	-							
PJLink™ Protocol	Yes	Yes	Yes	Yes	Yes	Yes	Yes	Yes							
Power Management Mode/Eco Mode	Yes	Yes	Yes	Yes	Yes	Yes	Yes	Yes							
Politink™ Protocol Power Management Mode/Eco Mode Remote ID Control (Function) Serial ID Control (Function)	-	-	-	-	-	-	-	-	-	-	-	Yes	Yes	-	
Serial ID Control (Function)	Yes	Yes	Yes	Yes	Yes	Yes	Yes	Yes							
USB Media Player	Yes	Yes	Yes	Yes	Yes	Yes	Yes	-							
Web Browser Control	-	_	-	-	-	-	-	-	_	_	-	Yes	Yes	Yes	
Auto Setup	Yes	Yes	Yes	Yes	Yes	Yes	Yes	-							
Built-in Whiteboard	-	_			_		-	-				-	-		
Conference Audio Mode	_	_	-	_	-	-	_	_	-	-	_	_			
Data Claning			:	: SB	:	:	USB		:	: ISB	:	USB/LAN	USB/LAN		
HDMI CEC	Yes	Yes	Yes	Yes	Yes	-	-								
Multi Input Display*9	165	162	103	162	-	-	163	163	163	163	163	-	-	-	
HDM CEC Multi Input Display*9 No Activity Power Off Off Timer Setting Power on Screen Delay	Yes	Yes	Yes	Yes	Yes	Yes	Yes								
Off Timer Setting	Yes	Yes	Yes	Yes	Yes	Yes	Yes	Yes							
Davis or Care or Delay							:		:		;				
1 ower on screen belay	Yes	Yes	Yes	Yes	Yes	Yes	Yes	Yes							
Set up Timer	Yes	Yes	Yes	Yes	Yes	Yes	Yes	-							
Startup Image Settings/No signal image settings	-	-	-	-	-	-	-	-	-	-	-	Yes	Yes	-	
Daisy Chain Connection*10	-	-	-	-	-	-	-	-	-	-	-	Yes	Yes	Yes	
Fan-less Design	Yes	Yes	Yes	Yes	Yes	Yes	 Yes	Yes	Yes	Yes	Yes	Yes	Yes	-	
Multi Screen (Multi Display Setting)*11 Portrait Portrait Zoom Mode	Yes	Yes	Yes	Yes	Yes	Yes	Yes	Yes							
Portrait	-	-	-	-	-	-	-	-	-	-	-	Yes	Yes	Yes	
Portrait Zoom Mode	-	-	-	-	-	-	-	-	-	-	-	-	-	-	
OSB Memory Network Setting	-	-	-	-	-	-	-	-	-	-	-	Yes	Yes	-	
Content Management Software (free)	-	-	-	-	-	-	-	-	-	-	-	-	-	-	
Screen Transfer (free)	-	-	-	-	-	-	-	-	-	-	-	-	-	-	
Multi Monitoring & Control Software Compatible (free)	Yes	Yes	Yes	Yes	Yes	Yes	Yes	Yes							
Early Warning Software Compatible (ET-SWA100 Series)*16	Yes	Yes	Yes	Yes	Yes	Yes	Yes	Yes							
Video Wall Manager (free)	-	-	-	-	-	-	-	-	-	-	-	Yes	Yes	Yes	
Auto Display Adjustment Upgrade Kit (TY-VUK10)	-	-	-	-	-	-	-	-	-	-	-	Yes	Yes	Yes	

<sup>\*1:</sup> Long Reach Mode compatible.

Note: The specifications may vary depending on the model, even for the same function. For details, see the operating instructions of each model.

<sup>\*2:</sup> Multi Dynamic Backlight.

<sup>\*3:</sup> Local Dimming on LFV9 Series is always set.

<sup>\*4:</sup> Backup input only

<sup>\*5:</sup> This function is compatible with the Software Main Version 2.2000 or later. Please contact your sales representative with regard to details.

<sup>\*6:</sup> The playable application format, GUI, and operation procedure for the SQE1, CQE1 Series' Media Player function areas different from of other models.

<sup>\*7:</sup> Some files cannot be played back even if they are in the supported format. Regarding restrictions, see the operating instructions.

<sup>\*8:</sup> These functions on the 98/86-inch models are compatible with the Software Main Version 3.0000 or later. Please contact your sales representative with regard to details.

<sup>\*9:</sup> The number of units that can be set as a group varies depending on the model. For details, see the operating instructions of each model.

<sup>\*10:</sup> Some models only support IR connection.

<sup>\*11:</sup> There are restrictions on the input signal and 4-Input Multi Display function. 3G-5DI input and 4K images are not supported by the 4-Input Multi Display function. For details, see the operating instructions of each model.

<sup>\*12:</sup> The Software Main Version 1.10 or later is required.

<sup>\*13:</sup> The Software Main Version 4.40 or later is required.

<sup>\*14:</sup> The Software Main Version 2.70 or later is required.

<sup>\*15:</sup> The Software Main Version 2.70 or later is required.

<sup>\*16:</sup> The part number suffix may differ on the license type. Multi Monitoring & Control Software Ver.2.0 or later is required.

### **Panasonic CONNECT**

Weights and dimensions shown are approximate. Depending on the temperature or humidity conditions, uneven brightness may be observed. This is not a malfunction. This unevenness will disappear while applying current continuously. If not, consult the distributor. Specifications and appearance are subject to change without notice. Product availability differs depending on region and country. This product may be subject to export control regulations. Windows, and PowerPoint are trademarks of Microsoft Corporation in the United States and other countries. Android is a registered trademark or trademark of Google Inc. Macintosh, Mac, Mac OS X, iPad, iPhone, iPod touch and iTunes are trademarks of Apple Inc., registered in the U.S. and other countries. Intel® is registered trademark or trademark of Intel Corporation, registered in the U.S. and other countries and regions or registered trademarks. HDMI, the HDMI logo, and High-Definition Multimedia Interface are trademarks or registered trademarks of HDMI Licensing LLC in the United States and other countries. Crestron Connected is a trademark of Crestron Electronics, Inc. Miracast are trademarks or registered trademarks of Wi-Fi Alliance, HDBaseT is a trademark of the HDBaseT Alliance, Cisco WebEx is a trademark or registered trademark of Cisco Systems, Inc. and/or its affiliated entities in the United States and other countries. All other trademarks are the property of their respective trademark owners. Images on screen are simulated. ©Panasonic Connect Co., Ltd. 2022. All rights reserved.









For the latest information about Panasonic Professional Displays, please visit:

Professional Display Global Website – panasonic.net/cns/prodisplay YouTube – www.youtube.com/PanasonicProDisplay Facebook – www.facebook.com/panasonicprojectoranddisplay

Note: Following the shift of the Panasonic Group to a holding company system, the Connected Solutions Company of the Panasonic Corporation has changed to Panasonic Connect Co., Ltd. as of April 1, 2022

All information included here is valid as of December 2022