

## PROJECTOR LIFT SI-H XL 300



The heavy **PROJECTOR LIFT SERIES SI-H XL 300** is a very strong and reliable range of lifts specifically developed for large venue applications where large projectors need to be moved.

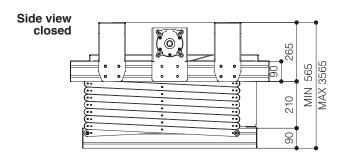
These lifts are equipped with heavy-duty but silent motor which assures a fast and stable up and down movement of the projector.

Also a **SAFETY DEVICE** is built-in in order to offer maximum security in case of any failure of the mechanism.

The projector anchoring frame movement is controlled by two strong steel cables that are certified for a maximum load of 350 kg. each.

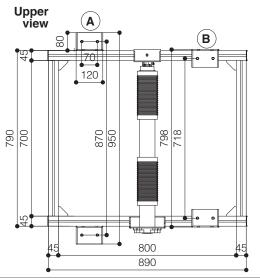
A unique and professional cable management system is supplied integrated in the product. This allows to connect safely and tidily the projector with the power and signal cables.

Optional: RF remote control (details p. 62)

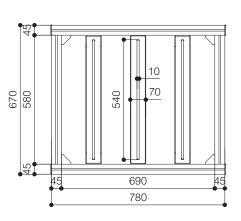


# POSSIBILITIES TO FIX THE MOUNTING BRACKETS

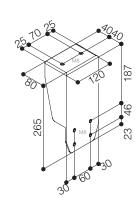
- $\begin{tabular}{ll} \begin{tabular}{ll} \beg$
- You can see the brackets mounted turned INSIDE.



### Projector anchoring points



# Mounting bracket



#### TECHNICAL SPECIFICATIONS

POWER SUPPLY
MAXIMUM CONSUMPTION
TORQUE
MOTOR SPEED

DIMENSIONS CLOSED

DIMENSIONS OPENED ROLL UP SPEED

ROLL DOWN SPEED
MAXIMUM LOAD OF THE PROJECTOR

NET WEIGHT

CABLE GATHERING SYSTEM (internal dimensions)

220-230V - 50HZ

265 W

60 Nm

11 rpm

790x565x890 (WxHxD in mm)

790x3565x890 (WxHxD in mm)

19 sec/m

24 sec/m

70 Kg

70 Ka

50x18 (WxH in mm)

The measures in the drawings are expressed in millimetres.