Side view open


554

∕/1

9

1964

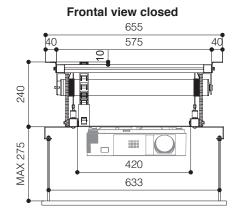
MAX 275



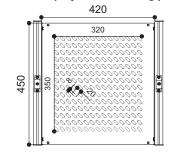
The PROJECTOR LIFT SI-200 is a longer lift that enables the installation of the projectors in environments where particular aesthetical solutions are needed.

SI-200 is supplied with an extremely silent motor that allows a descent from a minimum of 24 cm. to a maximum extent of 196 cm. Moreover, the SI-200 is supplied with a particular system that allows an easy fixing of a panel of your false ceiling by the threaded bars whose height is adjustable. One more interesting element of this lift has a cable gathering system with a raceway where to put the cables of the projector, so they will be hidden and tidy gathered together when the projector lift is going up. The lift is supplied with **safety screws**.

* Ceiling cover plate is NOT included



Maximum size projector anchoring points



Optionals:

- Čeiling tile holder (details p. 64)
- Kit RF remote control with external receiver (details p. 62)
- Interface switch 12 volt (details p. 63)
- Low voltage contact interface (details p. 62)

TECHNICAL SPECIFICATIONS

Side view closed

554

0

ŀ

240

275

MAX

The measures in the drawings are expressed	POWER SUPPLY	220-230V - 50HZ
	MAXIMUM CONSUMPTION	156 W
	TORQUE	10 Nm
	MOTOR SPEED	17 rpm
	MINIMUM DIMENSIONS LIFT CLOSED	575x240x554 (WxHxD in mm)
	DIMENSIONS LIFT OPENED	575x1964x554 (WxHxD in mm)
	MOUNTING PLATE TOTAL DIMENSIONS	420x450 (WxD in mm)
	MOUNING PLATE UPPER INTERNAL DIMENSIONS	350x450 (WxD in mm)
	MAXIMUM SIZE FIXING POINTS OF PROJECTOR	320x350 (WxD in mm)
	MAXIMUM PROJECTOR DIMENSIONS	560x550 (WxD in mm)
	MAXIMUM CAPACITY	15 Kg
	NET WEIGHT OF THE PROJECTOR LIFT	15 Kg
	CABLE GATHERING SYSTEM (internal dimensions)	20x18 (WxH in mm)

Warranty: 5 years on the motor - 24 months on the other components



measures in the drawings are expressed in millimetres The

www.screenint.com